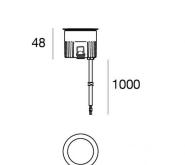
# Uplights | 1 x powerLED 5 W DC 24 V | CRI 80 81184M30





Technical data	
Туре	Walk Over
Installation position	Floor
Installation environment	Outdoor
Light Source	LED
Circuit structure	powerLED
Optics	Medium Flood
Light emission direction	upward
Nominal power	5 W DC
Source lumens	490 lm
Input voltage range	24 V
CCT / Tone	2700 K
Colour rendering index	80 Ra
C.C. / C.V.	CV
Safety class	3
IP	IP68
Installation limitations	Not for underwater use
IK	IK10
Glow wire test	850°
Direct mounting on normally flammable surfaces	Yes
CE	Yes
Driver included	No
C.V C.C. Converter	Converter 24V included
Dimmable article	No
Directional	No
Tilting	No
Walk-over	Yes
Drive-over	No
Cable included	Yes
Cable length	1 m
Resin potting	Yes
Type of light emission	Single emission
Net weight	0.2 Kg
Electrostatic discharge protection	No
Surge protection	No



Finishing casing	
Material	Die-cast Aluminium EN AB - 46100
Colour	black
Processing	Open pore anodizing + Powder Coating
Finishing diffuser	
Material	Extra clear glass - Tempered

Ø54

Material	Extra clear glass - Tempered
Colour	transparent

Finishing flange	
Material	AISI 316L steel
Colour	steel

Brushing

#### Electronics

Processing



89488 On/Off Driver 190~250V AC / 180~275V DC 15 W (1 - 2 art.)

89179 in

On/Off Driver 198~264V AC 24 W (1 - 4 art.)

# 89359

On/Off Driver 198~264V AC / 180~275V DC 48 W (1 - 9 art.)



99331 On/Off Driver 198~264V AC / 176~275V DC 150 W (1 -30 art.)



99660 DALI - 1-10V Controller 24V DC 216 W (- art.)



C-E500023 DALI - 1-10V - Push and Simply Dim Controller 8~53V DC 576 W (- art.)

Linea Light Group reserves the right, without any advance notice, to change the characteristics of their products, as well as the availability of the same at any time. No product, relative technical data, illustrations and information are binding for Linea Light Group. Linea Light Group will not be held liable for any illustration, text and/or translation\ errors. All values indicated are measured values. There is a +/- 10% tolerance for the flow, CCT and power data.



## Uplights | 1 x powerLED 5 W DC 24 V | CRI 80 | Base 81184M30

Single emission uplights for outdoor application. The super warm white LED light source is composed of 1 powerled LEDs with CCT of 2700  ${\rm K}$ and a CRI 80; the source luminous flux is 490 lm, with a 98.0 lm/W nominal luminous efficacy.

The device body is made of die-cast aluminium en ab - 46100 and features a black finish, processed by means of open pore anodizing + powder coating; the diffuser is made of extra clear glass - tempered. The ingress protection degree is IP68; the total weight is of 0.2 kg.

The total absorbed power is 5 W. The power supply cable is included and features a 1 m length.

The device features protection class III and can be floor-mounted with an outer casing, code 99855(for concrete or masonry).

Compliant with the EN 60598-1 standard and its specific provisions.

### Energy efficiency class

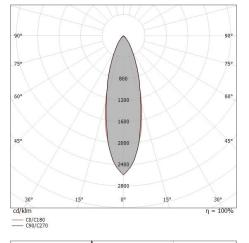
This product contains a light source of energy efficiency class E.

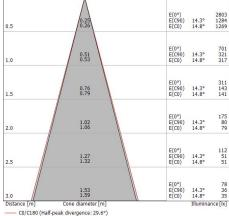
Illuminotechnical Features	
Light Output Ratio (LOR)	55 %
Source lumens	490 lm
Delivered lumens	271 lm
Consumption	5 W
Luminaire efficacy	54 lm/W
Colour temperature	2700 K
Standard Deviation of Colour Matching	3 Step MacAdam
Colour rendering index	80 Ra
Black Body Locus	On
Standard Operating Ambient Temperature	-20 / +50°C
Ordinary temperature on the glass	40°C

#### LED Life / Failure Ratio

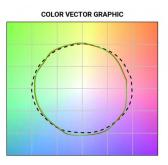
L70 B10 C0 247450h (at Tj 60 Ta 25 )

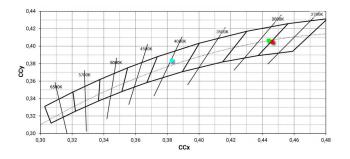
UGR	
UGR axial	16.9
UGR transversal	16.8
X=4H   Y=8H	S=0.25H
Reflection factor	70/50/20
OPTICAL	
C0/C180 optics	29°
Light distribution simmetry	Symmetrical





C0/C180 (Half-peak divergence: 29.6°) C90/C270 (Half-peak divergence: 28.6°)





Linea Light Group reserves the right, without any advance notice, to change the characteristics of their products, as well as the availability of the same at any time. No product, relative technical data, illustrations and information are binding for Linea Light Group. Linea Light Group will not be held liable for any illustration, text and/or translation\ errors. All values indicated are measured values. There is a +/- 10% tolerance for the flow, CCT and power data.

# Orma\_A

76 055 051 097	Outer casing installation position: floor, land; type of installation: masonry L=97mm, H=76mm, D=97mm. Material:ABS Plastic, colour:black.	<b>Code</b> 99650
2 76 000 007	Outer casing installation position: floor, land; type of installation: masonry L=97mm, H=78mm, D=97mm. Material:AISI 316 steel, colour:steel.	<b>Code</b> 99560
2 76 097 78 097	Finish installation position: floor, land; type of installation: masonry L=73mm, H=76mm, D=73mm. Material:AISI 316 steel, colour:steel.	<b>Code</b> 99855