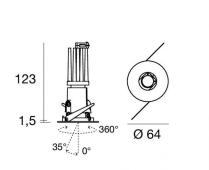
56

Downlights | 1 arrayLED 6 W DC 700 mA | CRI 90 C00935WHMSP



Technical data	
Туре	Encasement with flange
Installation position	Ceiling
Installation environment	Indoor
Light Source	LED
Circuit structure	arrayLED
Optics	Spot
Light emission direction	downward
Nominal power	6 W DC
Source lumens	715 lm
Input voltage range	700mA
CCT / Tone	2700 K
Colour rendering index	90 Ra
C.C. / C.V.	CC
Safety class	3
IP	IP44
Optical compartment IP	IP65
Glow wire test	850°
Direct mounting on normally flammable surfaces	Yes
CE	Yes
Driver included	No
Dimmable article	DALI - 1-10V
Directional	No
Tilting	Yes
total angle (horizontal plane)	360 °
total angle (vertical plane)	35 °
Walk-over	No
Drive-over	No
Cable included	Yes
Cable length	0.17 m
Resin potting	No
Type of light emission	Single emission
Net weight	0.128 Kg
Electrostatic discharge protection	No
Surge protection	No
Optics technology	Honey comb



Finishing casing	g
Material	Die-cast Aluminium EN AB - 46100
Colour	black
Processing	Powder coating
Finishing flange)
Material	Die-cast Aluminium EN AB - 46100
Colour	White
Processing	Powder coating
Finishing radiat	or
Material	Die-cast Aluminium EN AB - 46100
Processing	Tumbling

Electronics



99147 On/Off Driver 198~264V AC (2 - 4 art.)



99735 Multi Power 198~264V AC / 180~275V DC (1 art.)



99733 1-10V Multi Power 198~264V AC / 180~275V DC (1 art.)



C-E100012 Push and Simply Dim - DALI-2 Controller (1 art.)



C-E100016 Push and Simply Dim - DALI-2 Controller (3 - 4 art.)

Cables Electrification

Cable connector No

Downlights | 1 arrayLED 6 W DC 700 mA | CRI 90 | Base C00935WHMSP

Single emission recessed downlights for indoor application. The super warm white LED light source with a spot light distribution is composed of 1 arrayled LEDs with CCT of 2700 K and a CRI 90; the source luminous flux is 715 lm, with a 119.2 lm/W nominal luminous efficacy.

The device body is made of die-cast aluminium en ab - 46100 and features a black finish, processed by means of powder coating. The ingress protection degree is IP44; the total weight is of 0.128 kg. The power supply driver is not provided and is to be ordered separately.

The total absorbed power is 6 W. The power supply cable is included and features a 0.17 m length.

The device features protection class III and can be ceiling-mounted, with a 56 mm diameter hole (in plasterboard).

Compliant with the EN 60598-1 standard and its specific provisions.

Energy efficiency class

This product contains a light source of energy efficiency class F.

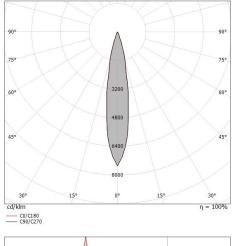
Illuminotechnical Features	
Light Output Ratio (LOR)	41 %
Source lumens	715 lm
Delivered lumens	295 lm
Consumption	6 W
Luminaire efficacy	49 lm/W
Colour temperature	2700 K
Standard Deviation of Colour Matching	3 Step MacAdam
Colour rendering index	90 Ra
Standard Operating Ambient Temperature	-20 / +50°C
Ordinary temperature on the glass	40°C

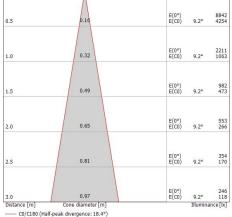
LED Life / Failure Ratio

L70 B10 C0 134020h (at Tj 65 Ta 25)

UGR	
UGR axial	5.6
UGR transversal	4.4
X=4H Y=8H	S=0.25H
Reflection factor	70/50/20

C0/C180 optics	18°
Light distribution simmetry	Symmetrical





2/2 2.01.2025