

## Downlights | 1 arrayLED 6 W DC 700 mA | CRI 90 C00934WHMFL







-		7	











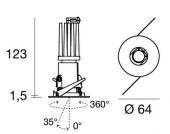












	Finishing casir	Finishing casing	
Encasement with flange	Material	Die-cast Aluminium EN AB - 46100	
	Colour	black	
Ceiling	Processing	Powder coating	

Finishing flange	
Material	Die-cast Aluminium EN AB - 46100
Colour	White
Processing	Powder coating

Finishing radiator	
Material	Die-cast Aluminium EN AB - 46100
Processing	Tumbling

### Electronics



99147 On/Off Driver 198~264V AC (2 - 4 art.)



99735

Multi Power 198~264V AC / 180~275V DC (1 art.)



99733

1-10V Multi Power 198~264V AC / 180~275V DC (1 art.)



C-E100012

Push and Simply Dim - DALI-2 Controller (1 art.)



Push and Simply Dim - DALI-2 Controller (3 - 4 art.)

Cables Electrification				
Cable connector	No			

Technical data	
Туре	Encasement with flange
Installation position	Ceiling
Installation environment	Indoor
Light Source	LED
Circuit structure	arrayLED
Optics	Flood
Light emission direction	downward
Nominal power	6 W DC
Source lumens	715 lm
Input voltage range	700mA
CCT / Tone	2700 K
Colour rendering index	90 Ra
C.C. / C.V.	CC
Safety class	3
IP	IP44
Optical compartment IP	IP65
Glow wire test	850°
Direct mounting on normally flammable surfaces	Yes
CE	Yes
Driver included	No
Dimmable article	DALI - 1-10V
Directional	No
Tilting	Yes
total angle (horizontal plane)	360 °
total angle (vertical plane)	35 °
Walk-over	No
Drive-over	No
Cable included	Yes
Cable length	0.17 m
Resin potting	No
Type of light emission	Single emission
Net weight	0.128 Kg
Electrostatic discharge protection	No
Surge protection	No



# Downlights | 1 arrayLED 6 W DC 700 mA | CRI 90 | Base C00934WHMFL

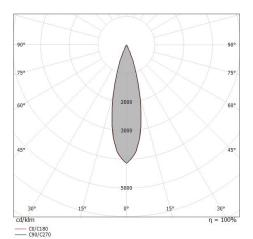
Single emission recessed downlights for indoor application. The super warm white LED light source with a flood light distribution is composed of 1 arrayled LEDs with CCT of 2700 K and a CRI 90; the source luminous flux is 715 lm, with a 119.2 lm/W nominal luminous efficacy.

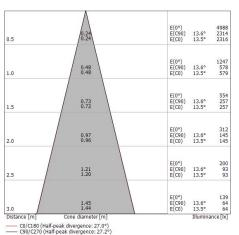
The device body is made of die-cast aluminium en ab - 46100 and features a black finish, processed by means of powder coating. The ingress protection degree is IP44; the total weight is of 0.128 kg. The power supply driver is not provided and is to be ordered separately.

The total absorbed power is 6 W. The power supply cable is included and features a 0.17 m length.

The device features protection class III and can be ceiling-mounted, with a 56 mm diameter hole (in plasterboard).

Compliant with the EN 60598-1 standard and its specific provisions.





## Energy efficiency class

This product contains a light source of energy efficiency class F.

Illuminotechnical Features	
Light Output Ratio (LOR)	42 %
Source lumens	715 lm
Delivered lumens	302 lm
Consumption	6 W
Luminaire efficacy	50 lm/W
Colour temperature	2700 K
Standard Deviation of Colour Matching	3 Step MacAdam
Colour rendering index	90 Ra
Standard Operating Ambient Temperature	-20 / +50°C
Ordinary temperature on the glass	40°C

### LED Life / Failure Ratio

L70 B10 C0 134020h (at Tj 65 Ta 25)

UGR	
UGR axial	10
UGR transversal	8.1
X=4H   Y=8H	S=0.25H
Reflection factor	70/50/20

OPTICAL		
C0/C180 optics	27°	
Light distribution simmetry	Symmetrical	