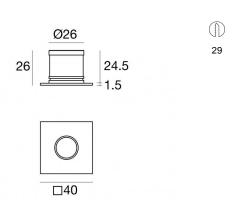


# Downlights | 1 x powerLED 1 W DC 350 mA | CRI 90 C00275NKMXF



Technical data	
Туре	Encasement with flange
Installation position	Wall lights - Ceiling
Installation environment	Indoor
Light Source	LED
Circuit structure	powerLED
Optics	Extra Wide Flood
Light emission direction	downward
Nominal power	1 W DC
Source lumens	124 lm
Input voltage range	350mA
CCT / Tone	2700 K
Colour rendering index	90 Ra
C.C. / C.V.	CC
Safety class	3
IP	IP44
Glow wire test	850°
Direct mounting on normally flammable surfaces	Yes
CE	Yes
Driver included	No
Dimmable article	DALI - 1-10V
Directional	No
Tilting	No
Walk-over	No
Drive-over	No
Cable included	Yes
Cable length	0.12 m
Resin potting	Yes





Finishing cas	sing
Material	Brass
Colour	nickel
Processing	Brushing
Electronics	
	89144 On/Off Driver 198~264V AC / 180~275V DC (1 - 2 art.)

		89145 On/Off Driver 198~264V AC / 180~275V DC (1 - 6 art.)
--	--	---

99375 On/Off Driver 198~264V AC (1 - 14 art.)

	C-E100010 1-10V - 0-10V Controller (1 - 4 art.)	
--	--	--

0	C-E100011 Push and Simply Dim - DALI-2 Controller (1 - 4 art.)
	Table and amply 2 27.2.2.2.3

Single emission

0.06 Kg

No

Type of light emission

Electrostatic discharge protection

Net weight

Surge protection



# Downlights | 1 x powerLED 1 W DC 350 mA | CRI 90 | Base C00275NKMXF

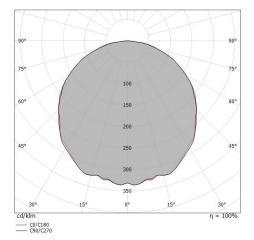
Single emission recessed downlights for indoor application. The super warm white LED light source with a extra wide flood light distribution is composed of 1 powerled LEDs with CCT of 2700 K and a CRI 90; the source luminous flux is 124 lm, with a 124.0 lm/W nominal luminous efficacy.

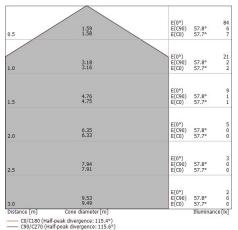
The device body is made of brass and features a nickel finish, processed by means of brushing. The ingress protection degree is IP44; the total weight is of 0.06 kg. The power supply driver is not provided and is to be ordered separately.

The total absorbed power is 1 W. The power supply cable is included and features a 0.12 m length.

The device features protection class III and can be wall lights or ceiling-mounted, with a 29 mm diameter hole (in plasterboard) with an outer casing, code 84915(for concrete or masonry).

Compliant with the EN 60598-1 standard and its specific provisions.





### Energy efficiency class

This product contains a light source of energy efficiency class F.

Illuminotechnical Features	
Light Output Ratio (LOR)	51 %
Source lumens	124 lm
Delivered lumens	64 lm
Consumption	1,0 W
Luminaire efficacy	64 lm/W
Colour temperature	2700 K
Standard Deviation of Colour Matching	3 Step MacAdam
Colour rendering index	90 Ra
Standard Operating Ambient Temperature	-20 / +50°C
Ordinary temperature on the glass	40°C

#### LED Life / Failure Ratio

L70 B20 C0 214455h (at Tj 60 Ta 25)

UGR	
UGR axial	32.3
UGR transversal	32.3
X=4H   Y=8H	S=0.25H
Reflection factor	70/50/20

OPTICAL	
C0/C180 optics	115°
Light distribution simmetry	Symmetrical



# Nitum\_Q | Downlights | Accessories C00275NKMXF





installation position: ceiling; type of installation: masonry L=42mm, H=35mm, D=35mm. Material:ABS Plastic, colour:black.

Code

84336





Outer casing

installation position: wall lights; type of installation: masonry L=49mm, H=60mm, D=60mm. Material:ABS Plastic, colour:black.

Code

84915