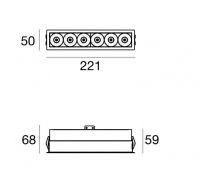


Technical data	
Туре	Encasement with flange
Installation position	Ceiling
Installation environment	Indoor
Light Source	LED
Circuit structure	powerLEDs
Optics	Spot
Light emission direction	downward
Nominal power	12 W DC
Source lumens	1422 lm
Input voltage range	630mA
CCT / Tone	4000 K
Colour rendering index	90 Ra
C.C. / C.V.	CC
Safety class	3
IP	IP20
Glow wire test	850°
Direct mounting on normally flammable surfaces	Yes
CE	Yes
Driver included	No
Dimmable article	DALI - 1-10V
Directional	No
Tilting	No
Walk-over	No
Drive-over	No
Cable included	Yes
Cable length	0.17 m
Resin potting	No
Type of light emission	Single emission
Net weight	0.390 Kg
Electrostatic discharge protection	No
Surge protection	No
Product technological characteristics	TVS



215 x

42



Finishing casing	3	
Material	Iron	
Colour	Black	
Processing	Powder coating	
Finishing diffus	er	
Material	Pom-C	
Colour	Black	
Finishing radiat	or	
Material	Aluminium 6060	
Colour	Anodised Black	
Processing	15 µm Anodizing	
Electronics		



99115 1-10V - N/O button Multi Power 198~264V AC / 180~275V DC (1 art.)



99105 On/Off Driver 198~264V AC (1 - 2 art.)



99129 On/Off Driver 198~264V AC (1 art.)



C-E100001 Push and Simply Dim - DALI-2 Multi Power 198-264V AC / 180-275V DC (1 - 2 art.)



Downlights | 6 x powerLEDs 12 W DC 630 mA | CRI 90 | Base C00152BBNSP

Single emission recessed downlights for indoor application. The natural white LED light source with a spot light distribution is composed of 6 powerled LEDs with CCT of 4000 K and a CRI 90; the source luminous flux is 1422 lm, with a 118.5 lm/W nominal luminous efficacy.

The device body is made of iron and features a black finish, processed by means of powder coating; the diffuser is made of pom-c. The ingress protection degree is IP20; the total weight is of 0.390 kg. The power supply driver is not provided and is to be ordered separately.

The total absorbed power is 12 W. The power supply cable is included and features a 0.17 m length.

The device features protection class III and can be ceiling-mounted, with a 215 x 42 mm hole (in plasterboard).

Compliant with the EN 60598-1 standard and its specific provisions.

Energy efficiency class

This product contains 2 light sources of energy efficiency class E.

Illuminotechnical Features	
Light Output Ratio (LOR)	69 %
Source lumens	1422 lm
Delivered lumens	984 lm
Consumption	12 W
Luminaire efficacy	82 lm/W
Colour temperature	4000 K
Standard Deviation of Colour Matching	3 Step MacAdam
Colour rendering index	90 Ra
Standard Operating Ambient Temperature	-20 / +50°C
Ordinary temperature on the glass	40°C

LED Life / Failure Ratio

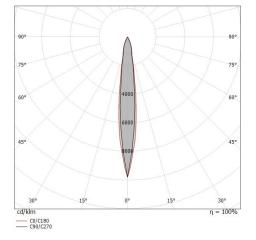
L70 B20 C0 214455h (at Tj 60 Ta 25)

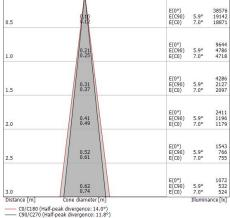
UGR

UGR axial	5.4
UGR transversal	6.4
X=4H Y=8H	S=0.25H
Reflection factor	70/50/20

OPTICAL

OFTICAL	
C0/C180 optics	12°
Light distribution simmetry	Symmetrical





2/2