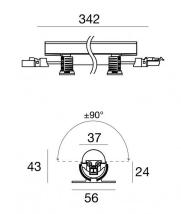
Archicove

Lines | 49 topLED 9 W DC 24 V | CRI 80 94110M30



Technical data		
Туре	Surface	
Installation position	Wall lights - Ceiling - Floor	
Installation environment	Indoor	
Light Source	LED	
Circuit structure	topLED	
Optics	Elliptic M. Flood (30°÷39°) x >60°	
Light emission direction	upward	
Nominal power	9 W DC	
Source lumens	979 lm	
Input voltage range	24V	
CCT / Tone	2700 K	
Colour rendering index	80 Ra	
C.C. / C.V.	CV	
Safety class	3	
IP	IP40	
IK	IK08	
Glow wire test	850°	
Direct mounting on normally flammable surfaces	Yes	
CE	Yes	
Driver included	No	
Dimmable article	DALI - 1-10V	
Directional	Swivelling	
total angle (vertical plane)	180 °	
Tilting	No	
Walk-over	No	
Drive-over	No	
Cable included	Yes	
Cable length	0.02 m	
Resin potting	No	
Type of light emission	Single emission	
Net weight	0.191 Kg	
Electrostatic discharge protection	No	
Surge protection	No	
Product technological characteristics	UV Resistant	

EAE 🔤 CE 🕱 🕐 🖻 🖗 C.V. 🖂 K08 IP40 🚺 🖸



Finishing cas	sing
Material	Aluminium 6060
Colour	Anodised Aluminum
Processing	20 µm anodizing
Finishing dif	fuser
Material	UV Resistant Polycarbonate
Finishing bra	ncket
Material	UV Resistant Polycarbonate
Colour	transparent
Electronics	
	99331 On/Off Driver 198~264V AC / 176~275V DC 150 V
	99332 1-10V Controller
	99374 On/Off Driver 198~264V AC / 176~275V DC 75 W
***	83333



83333 Push and Simply Dim - DALI-2 Controller



C-E400002 Push and Simply Dim - DALI-2 Controller

Cables Electrification

Cable connector	Male Plug 2 Pin
-----------------	-----------------

Cable connector Female Socket 2 Pin

Archicove

Lines | 49 topLED 9 W DC 24 V | CRI 80 | Base 94110M30

Single emission lines for indoor application. The super warm white LED light source with a elliptic m. flood $(30^\circ \div 39^\circ) \times >60^\circ$ light distribution is composed of 49 topled LEDs with CCT of 2700 K and a CRI 80; the source luminous flux is 979 lm, with a 108.8 lm/W nominal luminous efficacy.

The device body is made of aluminium 6060 and features a anodised aluminum finish, processed by means of 20 μ m anodizing; the diffuser is made of uv resistant polycarbonate. The ingress protection degree is IP40; the total weight is of 0.191 kg. The power supply driver is not provided and is to be ordered separately.

The total absorbed power is 9 W. The power supply cable is included and features a 0.02 m length.

The device features protection class III and can be wall lights, ceiling or floor-mounted.

Compliant with the EN 60598-1 standard and its specific provisions.

Energy efficiency class

This product contains a light source of energy efficiency class D.

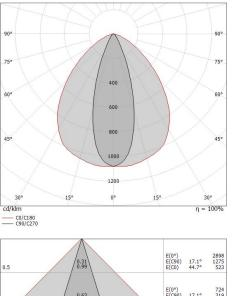
Illuminotechnical Features	
Light Output Ratio (LOR)	68 %
Source lumens	979 lm
Delivered lumens	672 lm
Consumption	9 W
Luminaire efficacy	74 lm/W
Colour temperature	2700 K
Standard Deviation of Colour Matching	3 Step MacAdam
Colour rendering index	80 Ra
Standard Operating Ambient Temperature	-20 / +50°C
Ordinary temperature on the glass	40°C

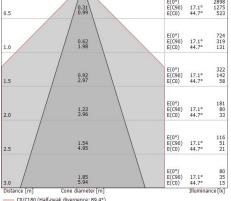
LED Life / Failure Ratio

L70 B10 C0 145770h (at Tj 65 Ta 25)

UGR	
UGR axial	18.4
UGR transversal	28.2
	S=0.25H
Reflection factor	70/50/20

OPTICAL	
C90/C270 optics	34°
C0/C180 optics	89°
Light distribution simmetry	Symmetrical 2 assis





C0/C180 (Half-peak divergence: 89.4°) C90/C270 (Half-peak divergence: 34.2°)

Linea Light Group reserves the right, without any advance notice, to change the characteristics of their products, as well as the availability of the same at any time. No product, relative technical data, illustrations and information are binding for Linea Light Group. Linea Light Group will not be held liable for any illustration, text and/or translation\ errors. All values indicated are measured values. There is a +/- 10% tolerance for the flow, CCT and power data.

Archicove

Archicove | Lines | Accessories 94110M30

