

Downlights | 1 arrayLED 15 W DC 400 mA | CRI 90 90866W15





Technical data		
Туре	Encasement with flange	
Installation position	Ceiling	
Installation environment	Indoor	
Light Source	LED	
Circuit structure	arrayLED	
Optics	Spot	
Light emission direction	downward	
Nominal power	15 W DC	
Source lumens	2318 lm	
Input voltage range	400mA	
CCT / Tone	3000 K	
Colour rendering index	90 Ra	
C.C. / C.V.	CC	
Safety class	3	
IP	IP44	
Optical compartment IP	IP65	
Glow wire test	850°	
Direct mounting on normally flammable surfaces	Yes	
CE	Yes	
Driver included	No	
Dimmable article	DALI - 1-10V	
Directional	No	
Tilting	No	
Walk-over	No	
Drive-over	No	
Cable included	Yes	
Cable length	0.300 m	
Resin potting	No	
Type of light emission	Single emission	
Net weight	0.511 Kg	
Electrostatic discharge protection	No	
Surge protection	No	
Optics technology	F.O.L Honey comb	











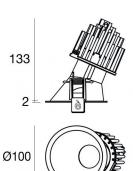








92



129

Finishing casing

Material Die-cast Aluminium EN AB - 46100

Colour

Powder coating Processing

Finishing diffuser

Material UV Resistant Polycarbonate

Colour transparent

Finishing radiator

Material Die-cast Aluminium EN AB - 46100

Processing Tumbling

Electronics



99740

Multi Power 198~264V AC / 180~275V DC (1 art.)



99739

1-10V Multi Power 198~264V AC / 180~275V DC (1 art.)



C-E100032

Push and Simply Dim - DALI-2 Controller (1 art.)

Cables Electrification	n
Cable connector	Male Easy plug
IP (locked condition)	66



Downlights | 1 arrayLED 15 W DC 400 mA | CRI 90 | Base **90866W15**

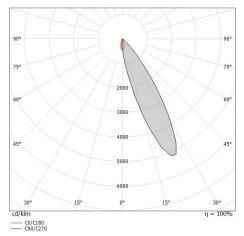
Single emission recessed downlights for indoor application. The warm white LED light source with a spot light distribution is composed of 1 arrayled LEDs with CCT of 3000 K and a CRI 90; the source luminous flux is 2318 lm, with a 154.5 lm/W nominal luminous efficacy.

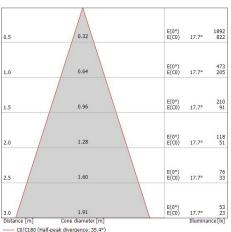
The device body is made of die-cast aluminium en ab - 46100 and features a white finish, processed by means of powder coating; the diffuser is made of uv resistant polycarbonate. The ingress protection degree is IP44; the total weight is of 0.511 kg. The power supply driver is not provided and is to be ordered separately.

The total absorbed power is 15 W. The power supply cable is included and features a 0.300 m length.

The device features protection class III and can be ceiling-mounted, with a 92 mm diameter hole (in plasterboard).

Compliant with the EN 60598-1 standard and its specific provisions.





Energy efficiency class

This product contains a light source of energy efficiency class E.

Illuminotechnical Features	
Light Output Ratio (LOR)	44 %
Source lumens	2318 lm
Delivered lumens	1042 lm
Consumption	15 W
Luminaire efficacy	69 lm/W
Colour temperature	3000 K
Standard Deviation of Colour Matching	2 Step MacAdam
Colour rendering index	90 Ra
Colour Rendering Index	60 R9
Black Body Locus	On
Standard Operating Ambient Temperature	-20 / +50°C
Ordinary temperature on the glass	40°C

LED Life / Failure Ratio

L70 B10 C0 252000h (at Tj 65 Ta 25)

OPTICAL	
C0/C180 optics	35°
Light distribution simmetry	Asymmetrical

COLOR VECTOR GRAPHIC

