

Downlights | 1 x powerLED 10 W DC 800 mA | CRI 92 90850W60





Technical data		
Туре	Encasement with flange	
Installation position	Ceiling	
Installation environment	Indoor	
Light Source	LED	
Circuit structure	powerLED	
Optics	Medium Flood	
Light emission direction	downward	
Nominal power	10 W DC	
Source lumens	1034 lm	
Input voltage range	800mA	
CCT / Tone	3000 K	
Colour rendering index	92 Ra	
C.C. / C.V.	CC	
Safety class	3	
IP .	IP44	
Optical compartment IP	IP65	
Glow wire test	850°	
Direct mounting on normally flammable surfaces	Yes	
CE	Yes	
Driver included	No	
Dimmable article	DALI - 1-10V	
Directional	No	
Tilting	No	
Walk-over	No	
Drive-over	No	
Cable included	No	
Resin potting	No	
Type of light emission	Single emission	
Net weight	0.250 Kg	
Electrostatic discharge protection	No	
Surge protection	No	
Optics technology	F.O.L Honey comb	
Product technological characteristics	TVS	







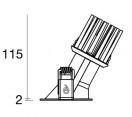




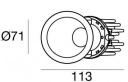












Finishing casing	
Material	Die-cast Aluminium EN AB - 46100

Colour

Processing Powder coating

Finishing diffuser

Material UV Resistant Polycarbonate

Colour transparent

Finishing radiator

Material Die-cast Aluminium EN AB - 46100

Processing Tumbling

Electronics



99135

On/Off Driver 198~264V AC



99345

DALI - Push and Simply Dim Multi Power 198~264V AC / 176~275V DC



99735

Multi Power 198~264V AC / 180~275V DC



99733

1-10V Multi Power 198~264V AC / 180~275V DC



C-E100013

Push and Simply Dim - DALI-2 Controller



Downlights | 1 x powerLED 10 W DC 800 mA | CRI 92 | Base **90850W60**

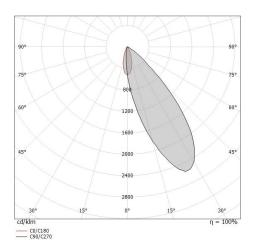
Single emission recessed downlights for indoor application. The warm white LED light source with a medium flood light distribution is composed of 1 powerled LEDs with CCT of 3000 K and a CRI 92; the source luminous flux is 1034 lm, with a 103.4 lm/W nominal luminous efficacy.

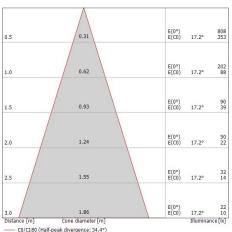
The device body is made of die-cast aluminium en ab - 46100 and features a white finish, processed by means of powder coating; the diffuser is made of uv resistant polycarbonate. The ingress protection degree is IP44; the total weight is of 0.250 kg. The power supply driver is not provided and is to be ordered separately.

The total absorbed power is 10 W.

The device features protection class III and can be ceiling-mounted, with a 64 mm diameter hole (in plasterboard).

Compliant with the EN 60598-1 standard and its specific provisions.





Energy efficiency class

This product contains a light source of energy efficiency class F.

Illuminotechnical Features	
Light Output Ratio (LOR)	37 %
Source lumens	1034 lm
Delivered lumens	387 lm
Consumption	10 W
Luminaire efficacy	38 lm/W
Colour temperature	3000 K
Standard Deviation of Colour Matching	2 Step MacAdam
Colour rendering index	92 Ra
Black Body Locus	On
Standard Operating Ambient Temperature	-20 / +50°C
Ordinary temperature on the glass	40°C

LED Life / Failure Ratio

L70 B10 C0 247450h (at Tj 60 Ta 25)

OPTICAL	
C0/C180 optics	34°
Light distribution simmetry	Asymmetrical

COLOR VECTOR GRAPHIC

