Downlights | 1 x powerLED 4 W DC 350 mA | CRI 90 90842W30

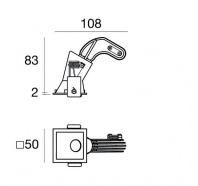


Technical data	
Туре	Encasement with flange
Installation position	Ceiling
Installation environment	Indoor
Light Source	LED
Circuit structure	powerLED
Optics	Medium Wide Flood
Light emission direction	downward
Nominal power	4 W DC
Source lumens	416 lm
Input voltage range	350mA
CCT / Tone	3000 K
Colour rendering index	90 Ra
C.C. / C.V.	CC
Safety class	3
IP	IP44
Optical compartment IP	IP65
Glow wire test	850°
Direct mounting on normally flammable surfaces	Yes
CE	Yes
Driver included	No
Dimmable article	DALI - 1-10V
Directional	No
Tilting	No
Walk-over	No
Drive-over	No
Cable included	Yes
Cable length	0.170 m
Resin potting	No
Type of light emission	Single emission
Net weight	0.078 Kg
Electrostatic discharge protection	No
Surge protection	No
Optics technology	F.O.L Honey comb
Product technological characteristics	TVS

H∰ [H[<€ 🕱 Ŏ ௨ ௵ c.c. ⋈ ₪55 ₪44 ¯ ◯

Ś

46



Finishing cas	sing
Material	Die-cast Aluminium EN AB - 46100
Colour	White
Processing	Powder coating
Finishing dif	fuser
Material	UV Resistant Polycarbonate
Colour	transparent
Finishing rac	liator
Material	Die-cast Aluminium EN AB - 46100
Colour	Aluminium
Processing	Polishing
Electronics	
	89145 On/Off Driver 198~264V AC / 180~275V DC (1 art.)
	99375 On/Off Driver 198~264V AC (2 - 3 art.)
(firm)	C-E100010 1-10V - 0-10V Controller (1 art.)
(Constant)	C-E100011 Push and Simply Dim - DALI-2 Controller (1 art.)
Cables Elect	rification

Warp_QY

Downlights | 1 x powerLED 4 W DC 350 mA | CRI 90 | Base 90842W30

Single emission recessed downlights for indoor application. The warm white LED light source with a medium wide flood light distribution is composed of 1 powerled LEDs with CCT of 3000 K and a CRI 90; the source luminous flux is 416 lm, with a 104.0 lm/W nominal luminous efficacy.

The device body is made of die-cast aluminium en ab - 46100 and features a white finish, processed by means of powder coating; the diffuser is made of uv resistant polycarbonate. The ingress protection degree is IP44; the total weight is of 0.078 kg. The power supply driver is not provided and is to be ordered separately.

The total absorbed power is 4 W. The power supply cable is included and features a 0.170 m length.

The device features protection class III and can be ceiling-mounted, with a 46 x 46 mm hole (in plasterboard).

Compliant with the EN 60598-1 standard and its specific provisions.

Energy efficiency class

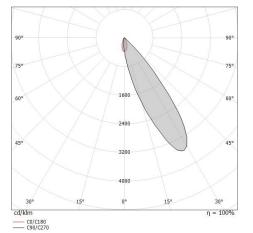
This product contains a light source of energy efficiency class F.

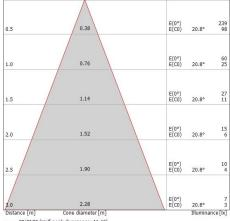
Illuminotechnical Features	
Light Output Ratio (LOR)	37 %
Source lumens	416 lm
Delivered lumens	158 lm
Consumption	4 W
Luminaire efficacy	39 lm/W
Colour temperature	3000 K
Standard Deviation of Colour Matching	3 Step MacAdam
Colour rendering index	90 Ra
Black Body Locus	On
Standard Operating Ambient Temperature	-20 / +50°C
Ordinary temperature on the glass	40°C


LED Life / Failure Ratio

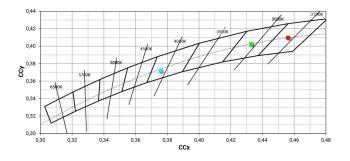
L70 B10 C0 247450h (at Tj 60 Ta 25)

OPTICAL		
C0/C180 optics	42°	
Light distribution simmetry	Asymmetrical	









Linea Light Group reserves the right, without any advance notice, to change the characteristics of their products, as well as the availability of the same at any time. No product, relative technical data, illustrations and information are binding for Linea Light Group. Linea Light Group will not be held liable for any illustration, text and/or translation\ errors. All values indicated are measured values. There is a +/- 10% tolerance for the flow, CCT and power data.