

## Downlights | 3 x powerLED 2 W DC 220 mA | RGB 88568Z60





Technical data	
Туре	Encasement with flange
Installation position	Wall lights - Ceiling
Installation environment	Indoor
Light Source	LED
Optics	Wide Flood
Nominal power	2 W DC
Input voltage range	220mA
CCT / Tone	RGB
C.C. / C.V.	CC
Safety class	3
IP	IP44
Glow wire test	850°
Direct mounting on normally flammable surfaces	Yes
CE	Yes
Driver included	No
Dimmable article	Yes
Directional	No
Tilting	No
Walk-over	No
Drive-over	No
Cable included	Yes
Cable length	0.12 m
Resin potting	Yes
Type of light emission	Single emission
Net weight	0.072 Kg
Electrostatic discharge protection	No
Surge protection	No
	•











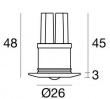














29	

Finishing casing			
Material	Brass		
Colour	White		
Processing	Coating		

## Electronics



C-E500015 DMX-RDM - NFC Multi Channel 4ch. 19~50V DC (- art.)

Lumen RGBW			
N. Led	Red	Green	Blue
3	39 lm	68 lm	23 lm



111 lm

## Downlights | 3 x powerLED 2 W DC 220 mA | RGB | Base 88568Z60

Single emission recessed downlights for indoor application. The RGB LED light source with a wide flood light distribution is composed of 3 powerled LEDs.

The device body is made of brass and features a white finish, processed by means of coating. The ingress protection degree is IP44; the total weight is of 0.072 kg. The power supply driver is not provided and is to be ordered separately.

The total absorbed power is 2 W. The power supply cable is included and features a 0.12 m length.

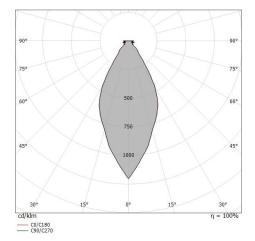
The device features protection class III and can be wall lights or ceiling-mounted, with a 29 mm diameter hole (in plasterboard) with an outer casing, code 84901(for concrete or masonry).

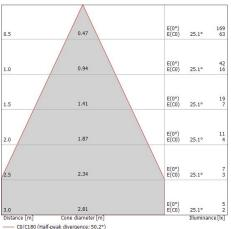
Compliant with the EN 60598-1 standard and its specific provisions.

Consumption	2,1 W
Luminaire efficacy	55 lm/W
Standard Operating Ambient Temperature	-20 / +50°C
Ordinary temperature on the glass	40°C
LED Life / Failure Ratio	
L70 B10 C0 247450h	
UGR	
UGR axial	24.8
UGR transversal	24.8
X=4H   Y=8H	S=0.25H
Reflection factor	70/50/20
OPTICAL	
C0/C180 optics	50°
Light distribution simmetry	Symmetrical

Illuminotechnical Features

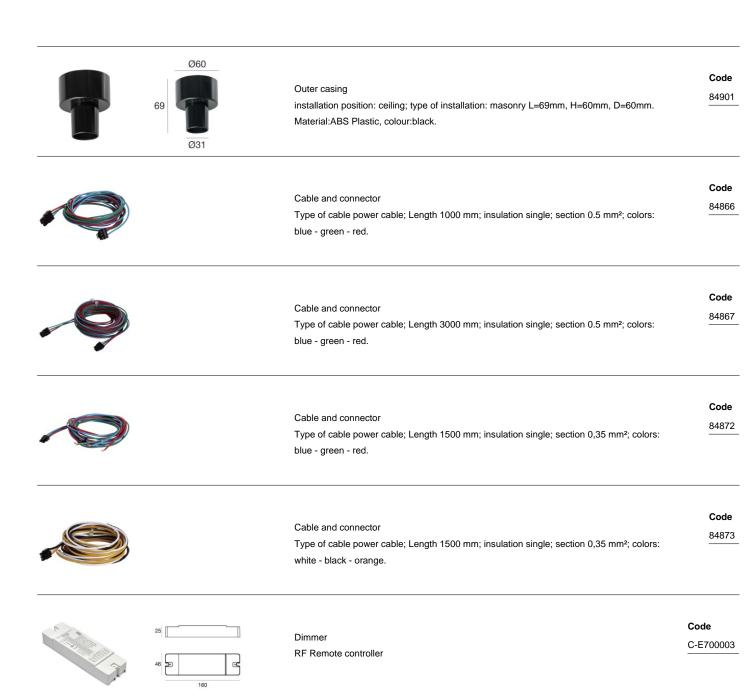
**Delivered lumens** 







## Nitum\_R | Downlights | Accessories **88568Z60**







RF remote control

Code

C-W600001