
## Blum

### Bollard & Pole | 180-264 V AC /230-280 V DC 1 x powerLEDs 1.5 W DC - 1.8 W AC | CRI 90 83875N20





Technical data	
Туре	Bollard
Installation position	Floor
Installation environment	Outdoor
Light Source	LED
Circuit structure	powerLEDs
Optics	Flood
Light emission direction	frontal
Nominal power	1.5 W DC
Total Power	1.8 W
Source lumens	203 lm
Nominal input voltage	220 - 240 V AC
Input voltage range	180 - 264 V AC
Frequency	50 - 60 Hz
CCT / Tone	4000 K
Colour rendering index	90 Ra
C.C. / C.V.	AC
Safety class	2
IP	IP65
К	IK08
Glow wire test	650°
Direct mounting on normally flammable surfaces	Yes
CE	Yes
Driver included	Driver
Dimmable article	No
Directional	Swivelling by means of flexible tube
Tilting	No
Walk-over	No
Drive-over	No
Cable included	No
Resin potting	Yes
Type of light emission	Single emission
Net weight	0.35 Kg
Electrostatic discharge protection	Yes
Surge protection	1 KV



🖳 [f][ ( € 🕱 🕐 🔊 🗆 🗁 K08 P65 💶 🦳

	Î	992
89	Ø100	

Finishing casing	
Colour	brown
Finishing diffuser	
Material	Silicone resin
Colour	Opal white
Finishing base	
Material	ABS Plastic
Colour	brown
Processing	Coating

The driver contained in the device complies with IEC 61347-2-13 annex J, and can therefore be powered by centralized power systems.

# Bollard & Pole | 180-264 V AC /230-280 V DC | 1 x powerLEDs 1.5 W DC - 1.8 W AC | CRI 90 | Base 83875N20

Single emission bollard & pole for outdoor application. The natural white LED light source with a flood light distribution is composed of 1 powerled LEDs with CCT of 4000 K and a CRI 90; the source luminous flux is 203 lm, with a 135.3 lm/W nominal luminous efficacy.

The device body and features a brown finish; the diffuser is made of silicone resin. The ingress protection degree is IP65; the total weight is of 0.35 kg.

The total absorbed power is 1.8 W.

The device features protection class II and can be floor-mounted.

Compliant with the EN 60598-1 standard and its specific provisions.

Energy efficiency class

This product contains a light source of energy efficiency class E.

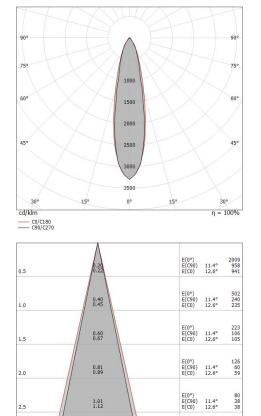
Illuminotechnical Features	
Light Output Ratio (LOR)	75 %
Source lumens	203 lm
Delivered lumens	153 lm
Consumption	1.8 W
Luminaire efficacy	85 lm/W
Colour temperature	4000 K
Standard Deviation of Colour Matching	3 Step MacAdam
Colour rendering index	90 Ra
Standard Operating Ambient Temperature	-20 / +50°C

#### LED Life / Failure Ratio

L70 B20 C0 214455h (at Tj 60 Ta 25 )

UGR	
UGR axial	26.8
UGR transversal	27.6
X=4H   Y=8H	S=0.25H
Reflection factor	70/50/20

OPTICAL	
C0/C180 optics	23°
Light distribution simmetry	Symmetrical



56 27 26

E(0°) E(C90) E(C0)

11.4° 12.6°

 3.0
 1.34

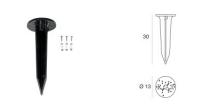
 Distance [m]
 Cone diameter [m]

 —
 C0/C180 (Half-peak divergence: 25.2°)

 —
 C90/C270 (Half-peak divergence: 22.8°)

1.21 1.34

## Blum | Bollard & Pole | Accessories 83875N20



Picket installation position: land,Cover material: pc

**Code** 14931