## Quantum\_R



## Downlights | 1 arrayLED 15 W DC 400 mA | CRI 90 82881M45





Technical data	
Туре	Encasement with flange
Installation position	Ceiling
Installation environment	Indoor
Light Source	LED
Circuit structure	arrayLED
Optics	Medium Wide Flood
Light emission direction	downward
Nominal power	15 W DC
Source lumens	2214 lm
Input voltage range	400mA
CCT / Tone	2700 K
Colour rendering index	90 Ra
C.C. / C.V.	CC
Safety class	3
IP	IP44
Optical compartment IP	IP65
Glow wire test	850°
Direct mounting on normally flammable surfaces	Yes
CE	Yes
Driver included	No
Dimmable article	DALI - 1-10V
Directional	No
Tilting	No
Walk-over	No
Drive-over	No
Cable included	Yes
Cable length	0.300 m
Resin potting	No
Type of light emission	Single emission
Net weight	0.511 Kg
Electrostatic discharge protection	No
Surge protection	No
Optics technology	F.O.L.
Product technological characteristics	TVS









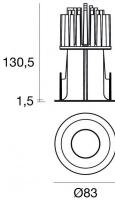








75



Finishing casing	9	
Material	Die-cast Aluminium EN AB - 46100	
Colour	gold	
Processing	Powder coating	

JV Resistant Polycarbonate
ransparent

Finishing radiator	
Material	Die-cast Aluminium EN AB - 46100
Processing	Tumbling

### Electronics



99740 Multi Power 198~264V AC / 180~275V DC



1-10V Multi Power 198~264V AC / 180~275V DC



C-E100032 Push and Simply Dim - DALI-2 Controller

Cables Electrification	
IP (locked condition)	66
Cable connector	Male Easy plug



# Downlights | 1 arrayLED 15 W DC 400 mA | CRI 90 | Base **82881M45**

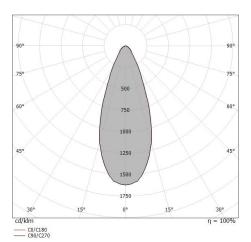
Single emission recessed downlights for indoor application. The super warm white LED light source with a medium wide flood light distribution is composed of 1 arrayled LEDs with CCT of 2700 K and a CRI 90; the source luminous flux is 2214 lm, with a 147.6 lm/W nominal luminous efficacy.

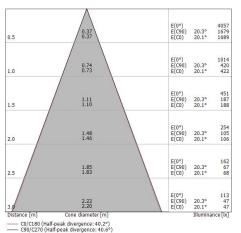
The device body is made of die-cast aluminium en ab - 46100 and features a gold finish, processed by means of powder coating; the diffuser is made of uv resistant polycarbonate. The ingress protection degree is IP44; the total weight is of 0.511 kg. The power supply driver is not provided and is to be ordered separately.

The total absorbed power is 15 W. The power supply cable is included and features a 0.300 m length.

The device features protection class III and can be ceiling-mounted, with a 75 mm diameter hole (in plasterboard).

Compliant with the EN 60598-1 standard and its specific provisions.





### Energy efficiency class

This product contains a light source of energy efficiency class E.

Illuminotechnical Features	
Light Output Ratio (LOR)	28 %
Source lumens	2214 lm
Delivered lumens	627 lm
Consumption	15 W
Luminaire efficacy	41 lm/W
Colour temperature	2700 K
Standard Deviation of Colour Matching	2 Step MacAdam
Colour rendering index	90 Ra
Colour Rendering Index	60 R9
Black Body Locus	On
Standard Operating Ambient Temperature	-20 / +50°C
Ordinary temperature on the glass	40°C

#### LED Life / Failure Ratio

L70 B10 C0 252000h (at Tj 65 Ta 25)

UGR	
UGR axial	24.9
UGR transversal	25
X=4H   Y=8H	S=0.25H
Reflection factor	70/50/20

OPTICAL		
C0/C180 optics	40°	
Light distribution simmetry	Symmetrical	

#### COLOR VECTOR GRAPHIC

