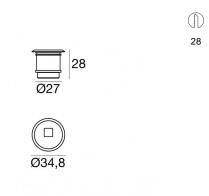
Clip



Technical data		
Туре	Encasement with flange	
Installation environment	Outdoor	
Light Source	LED	
Circuit structure	powerLED	
Optics	Asymmetric Wallwasher	
Nominal power	1 W DC	
Source lumens	145 lm	
Input voltage range	350mA	
CCT / Tone	2700 K	
Colour rendering index	80 Ra	
C.C. / C.V.	CC	
Safety class	3	
IP	IP66	
IK	IK09	
Glow wire test	850°	
Direct mounting on normally flammable surfaces	Yes	
CE	Yes	
Driver included	No	
Dimmable article	DALI - 1-10V	
Directional	No	
Tilting	No	
Walk-over	No	
Drive-over	No	
Cable included	Yes	
Cable length	1 m	
Resin potting	Yes	
Type of light emission	Single emission	
Net weight	0.062 Kg	
Electrostatic discharge protection	No	
Surge protection	No	



Eff. CE 🕱 🕐 🔊 🖻 🕅 CC. 🖂 1009 1066 🦳

Finishing casing	J	
Material	Brass	
Colour	Grey	
Processing	Coating	

Electronics



89421 On/Off Driver 198~264V AC / 176~275V DC (1 - 6 art.)



89419

On/Off Driver 198~264V AC / 176~275V DC (1 - 2 art.)

Wall Lights | 1 x powerLED 1 W DC 350 mA | CRI 80 | Base 82708M07

Single emission wall lights for outdoor application. The super warm white LED light source with a asymmetric wallwasher light distribution is composed of 1 powerled LEDs with CCT of 2700 K and a CRI 80; the source luminous flux is 145 lm, with a 145.0 lm/W nominal luminous efficacy.

The device body is made of brass and features a grey finish, processed by means of coating. The ingress protection degree is IP66; the total weight is of 0.062 kg. The power supply driver is not provided and is to be ordered separately.

The total absorbed power is 1 W. The power supply cable is included and features a 1 m length.

The device features protection class III, with a 28 mm diameter hole (in plasterboard) with an outer casing, code 84915(for concrete or masonry).

Compliant with the EN 60598-1 standard and its specific provisions.

Energy efficiency class

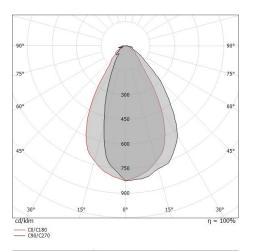
This product contains a light source of energy efficiency class D.

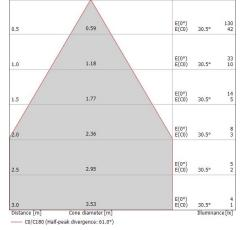
Illuminotechnical Features	
Light Output Ratio (LOR)	27 %
Source lumens	145 lm
Delivered lumens	40 lm
Consumption	1,0 W
Luminaire efficacy	40 lm/W
Colour temperature	2700 K
Standard Deviation of Colour Matching	1.5 Step
Colour rendering index	80 Ra
Standard Operating Ambient Temperature	-20 / +50°C
Ordinary temperature on the glass	40°C

LED Life / Failure Ratio

L70 B10 C0 361980h (at Tj 60 Ta 25)

OPTICAL	
C0/C180 optics	61°
Light distribution simmetry	Asymmetrical





Linea Light Group reserves the right, without any advance notice, to change the characteristics of their products, as well as the availability of the same at any time. No product, relative technical data, illustrations and information are binding for Linea Light Group. Linea Light Group will not be held liable for any illustration, text and/or translation\ errors. All values indicated are measured values. There is a +/- 10% tolerance for the flow, CCT and power data.

Clip | Step Lights | Accessories 82708M07

035 42 031	Outer casing installation position: ceiling; type of installation: masonry L=42mm, H=35mm, D=35mm. Material:ABS Plastic, colour:black.	Code 84336
060 49 031	Outer casing installation position: wall lights; type of installation: masonry L=49mm, H=60mm, D=60mm. Material:ABS Plastic, colour:black.	Code 84915