

Uplights | 1 x powerLED 4 W DC 350 mA | CRI 80 82695M00





Technical data	
Type	Walk Over
Installation position	Floor
Installation environment	Outdoor
Light Source	LED
Circuit structure	powerLED
Optics	Diffused
Light emission direction	upward
Nominal power	4 W DC
Source lumens	490 lm
Input voltage range	350mA
CCT / Tone	2700 K
Colour rendering index	80 Ra
C.C. / C.V.	CC
Safety class	3
ĪP	IP68
Installation limitations	Not for underwater use
IK	IK10
Glow wire test	850°
Direct mounting on normally flammable surfaces	Yes
CE	Yes
Driver included	No
Dimmable article	DALI - 1-10V
Directional	No
Tilting	No
Walk-over	Yes
Drive-over	No
Cable included	Yes
Cable length	1 m
Resin potting	Yes
Type of light emission	Single emission
Net weight	0.9 Kg
Electrostatic discharge protection	No
Surge protection	No









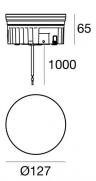












Finishing casing	
Material	Die-cast Aluminium EN AB - 46100
Colour	black

Open pore anodizing + Powder Coating Processing

Finishing diffus	er	
Material	Glass - Tempered	
Colour	Opal white	
Processing	Anti-slip painting	

Electronics



89421

On/Off Driver 198~264V AC / 176~275V DC (1 art.)



C-E200006

On/Off Driver 198~264V AC / 180~275V DC (1 - 3 art.)

Cables Electrification		
Cable connector	No	



Uplights | 1 x powerLED 4 W DC 350 mA | CRI 80 | Base **82695M00**

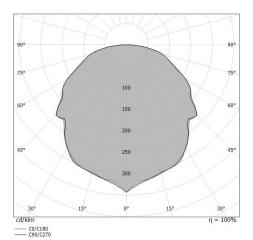
Single emission uplights for outdoor application. The super warm white LED light source with a diffused light distribution is composed of 1 powerled LEDs with CCT of 2700 K and a CRI 80; the source luminous flux is 490 lm, with a 122.5 lm/W nominal luminous efficacy.

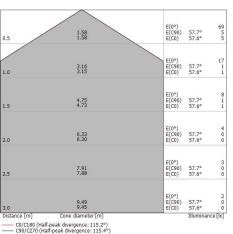
The device body is made of die-cast aluminium en ab - 46100 and features a black finish, processed by means of open pore anodizing + powder coating; the diffuser is made of glass - tempered with a anti-slip painting treatment. The ingress protection degree is IP68; the total weight is of 0.9 kg. The power supply driver is not provided and is to be ordered separately.

The total absorbed power is 4 W. The power supply cable is included and features a 1 m length.

The device features protection class III and can be floor-mounted with an outer casing, code 83040(for concrete or masonry).

Compliant with the EN 60598-1 standard and its specific provisions.





Energy efficiency class

This product contains a light source of energy efficiency class E.

Illuminotechnical Features	
Light Output Ratio (LOR)	10 %
Source lumens	490 lm
Delivered lumens	50 lm
Consumption	4 W
Luminaire efficacy	12 lm/W
Colour temperature	2700 K
Standard Deviation of Colour Matching	3 Step MacAdam
Colour rendering index	80 Ra
Black Body Locus	On
Standard Operating Ambient Temperature	-20 / +50°C
Ordinary temperature on the glass	40°C

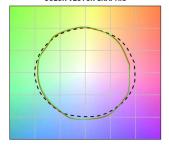
LED Life / Failure Ratio

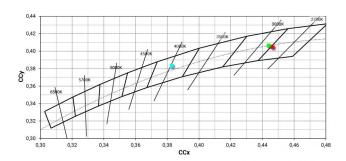
L70 B10 C0 247450h (at Tj 60 Ta 25)

UGR	
UGR axial	18.8
UGR transversal	18.8
X=4H Y=8H	S=0.25H
Reflection factor	70/50/20

OPTICAL	
C0/C180 optics	115°
Light distribution simmetry	Symmetrical

COLOR VECTOR GRAPHIC

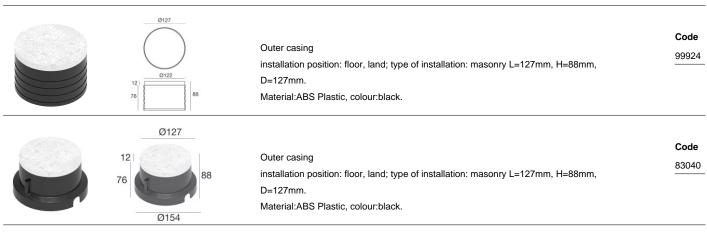




Orma_FL



Orma_FL | Uplights | Accessories **82695M00**





Tool - Suction cup + double-sided tape

Material:plastic, colour:orange, processing:Coating.

Code C-K400101