

Uplights | 1 x powerLED 2.5 W DC 24 V | CRI 80 82540N00







Technical data	
Туре	Drive Over
Installation position	Floor
Installation environment	Outdoor
Light Source	LED
Circuit structure	powerLED
Optics	Diffused
Light emission direction	upward
Nominal power	2.5 W DC
Source lumens	266 lm
Input voltage range	24 V
CCT / Tone	4000 K
Colour rendering index	80 Ra
C.C. / C.V.	CV
Safety class	3
IP	IP68
Installation limitations	Not for underwater use
IK	IK09
Glow wire test	850°
Direct mounting on normally flammable surfaces	Yes
CE	Yes
Driver included	No
C.V C.C. Converter	Converter 24V included
Dimmable article	DALI - 1-10V
Directional	No
Tilting	No
Walk-over	Yes
Drive-over	2500 Kg
Cable included	Yes
Cable length	1 m
Resin potting	Yes
Type of light emission	Single emission
Net weight	0.16 Kg
Electrostatic discharge protection	No
Surge protection	No
Optics technology	Set-back low glare optics
Product technological characteristics	TVS











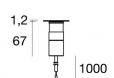














Finishing casing		
Material	Aluminium 6026	
Colour	Anodised Aluminum	
Processing	20 µm anodizing	

Finishing flange		
Material	OT58 brass	
Colour	Raw Brass	

Electronics



On/Off Driver 190~250V AC / 180~275V DC 15 W (1 - 5 art.)



89179

On/Off Driver 198~264V AC 24 W (1 - 9 art.)



89359

On/Off Driver 198~264V AC / 180~275V DC 48 W (1 -19 art.)



99331

On/Off Driver 198~264V AC / 176~275V DC 150 W (1 -60 art.)



99660

DALI - 1-10V Controller 24V DC 216 W (- art.)



DALI - 1-10V - Push and Simply Dim Controller 8~53V DC 576 W (- art.)

Cables Electrification		
Cable connector	No	

Suelo_RX Pro



Uplights | 1 x powerLED 2.5 W DC 24 V | CRI 80 | Base **82540N00**

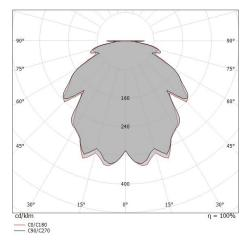
Single emission uplights for outdoor application. The natural white LED light source with a diffused light distribution is composed of 1 powerled LEDs with CCT of 4000 K and a CRI 80; the source luminous flux is 266 lm, with a 106.4 lm/W nominal luminous efficacy.

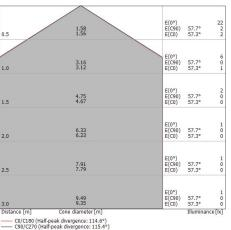
The device body is made of aluminium 6026 and features a anodised aluminum finish, processed by means of 20 μ m anodizing. The ingress protection degree is IP68; the total weight is of 0.16 kg.

The total absorbed power is 2.5 W. The power supply cable is included and features a 1 m length.

The device features protection class III and can be floor-mounted with an outer casing, code 99685(for concrete or masonry).

Compliant with the EN 60598-1 standard and its specific provisions.





Energy efficiency class

This product contains a light source of energy efficiency class D.

Illuminotechnical Features	
Light Output Ratio (LOR)	6 %
Source lumens	266 lm
Delivered lumens	18 lm
Consumption	2,5 W
Luminaire efficacy	9 lm/W
Colour temperature	4000 K
Standard Deviation of Colour Matching	1.5 Step
Colour rendering index	80 Ra
Standard Operating Ambient Temperature	-20 / +50°C
Ordinary temperature on the glass	40°C

LED Life / Failure Ratio

L70 B10 C0 361980h (at Tj 60 Ta 25)

UGR	
UGR axial	28.7
UGR transversal	28.5
X=4H Y=8H	S=0.25H
Reflection factor	70/50/20

OPTICAL	
C0/C180 optics	115°
Light distribution simmetry	Symmetrical

Suelo_RX Pro



Suelo_RX Pro | Uplights | Accessories **82540N00**





Outer casing installation position: floor, land; type of installation: masonry L=75mm, H=101mm, D=75mm.

Material:ABS Plastic, colour:black.

Code

99685