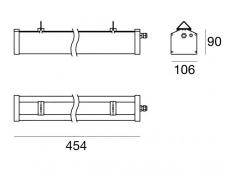
Alux Pro



Technical data	
Туре	Surface
Installation position	Ceiling
Installation environment	Outdoor
Light Source	LED
Circuit structure	topLED
Optics	Wide Flood
Light emission direction	downward
Nominal power	35 W DC
Total Power	40 W
Source lumens	5635 lm
Nominal input voltage	220 - 240 V AC
Input voltage range	198 - 264 V AC
Frequency	50 - 60 Hz
CCT / Tone	4000 K
Colour rendering index	80 Ra
C.C. / C.V.	AC
Safety class	1
IP	IP65
К	IK06
Glow wire test	850°
Direct mounting on normally flammable surfaces	Yes
CE	Yes
Driver included	Driver
Dimmable article	No
Directional	No
Tilting	No
Walk-over	No
Drive-over	No
Cable included	Yes
Cable length	1 m
Resin potting	No
Type of light emission	Single emission
Net weight	2 Kg
Electrostatic discharge protection	Yes
Surge protection	4 KV

EN (c 🕅 🖉 🔄 🗄 🖂 🚾 📑



Finishing casin	3	
Material	Aluminium 6060	
Colour	Anodised Aluminum	
Processing	20 µm anodizing	
Finishing diffus	er	
Material	Extra clear glass - Tempered	
Colour	transparent	
Processing	Silk-screening	

Alux Pro



Ceiling Downlights | 198-264 V AC /170-280 V DC | 16 topLED 35 W DC - 40 W AC | CRI 80

| Base 81774N60

Single emission ceiling downlights for outdoor application. The natural white LED light source with a wide flood light distribution is composed of 16 powerled LEDs with CCT of 4000 K and a CRI 80; the source luminous flux is 5635 lm, with a 161.0 lm/W nominal luminous efficacy.

The device body is made of aluminium 6060 and features a anodised aluminum finish, processed by means of 20 μm anodizing; the diffuser is made of extra clear glass - tempered with a silk-screening treatment. The ingress protection degree is IP65; the total weight is of 2 kg.

The total absorbed power is 40 W. The power supply cable is included and features a 1 m length.

The device features protection class I and can be ceiling-mounted.

Compliant with the EN 60598-1 standard and its specific provisions.

Energy efficiency class

This product contains a light source of energy efficiency class D.

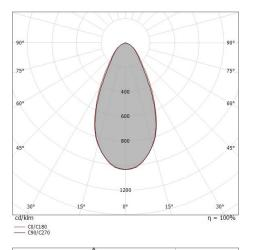
Illuminotechnical Features	
Light Output Ratio (LOR)	91 %
Source lumens	5635 lm
Delivered lumens	5137 lm
Consumption	40 W
Luminaire efficacy	128 lm/W
Colour temperature	4000 K
Standard Deviation of Colour Matching	3 Step MacAdam
Colour rendering index	80 Ra
Standard Operating Ambient Temperature	-20 / +50°C

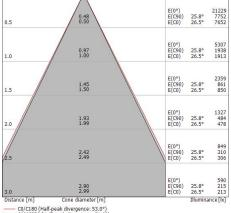
LED Life / Failure Ratio

L70 B20 C10 108000h (at Tj 65 Ta 25)

UGR	
UGR axial	21.7
UGR transversal	22.4
X=4H Y=8H	S=0.25H
Reflection factor	70/50/20

OPTICAL	
C0/C180 optics	52°
Light distribution simmetry	Symmetrical

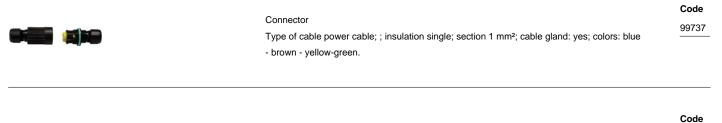




C0/C180 (Half-peak divergence: 53.0°) C90/C270 (Half-peak divergence: 51.6°)

Alux Pro

Alux Pro | Ceiling Downlights | Accessories 81774N60





Cable

Type of cable power cable; Length 1000 mm; insulation single; section 1 mm²; cable gland: pg7; colors: blue - brown - yellow-green.