# Warp\_RJ

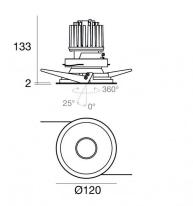
## Downlights | 1 arrayLED 15 W DC 400 mA | CRI 90 81262M30



| Technical data                                 |                        |  |
|--|------------------------|--|
| Туре   | Encasement with flange |  |
| Installation position                          | Ceiling                |  |
| Installation environment                       | Indoor                 |  |
| Light Source                                   | LED                    |  |
| Circuit structure                              | arrayLED               |  |
| Optics   | Medium Flood           |  |
| Light emission direction                       | downward               |  |
| Nominal power                                  | 15 W DC                |  |
| Source lumens                                  | 2214 lm                |  |
| Input voltage range                            | 400mA                  |  |
| CCT / Tone                                     | 2700 K                 |  |
| Colour rendering index                         | 90 Ra                  |  |
| C.C. / C.V.                                    | CC                     |  |
| Safety class                                   | 3                      |  |
| IP   | IP44                   |  |
| Optical compartment IP                         | IP65                   |  |
| Glow wire test                                 | 850°                   |  |
| Direct mounting on normally flammable surfaces | Yes                    |  |
| CE   | Yes                    |  |
| Driver included                                | No                     |  |
| Dimmable article                               | DALI - 1-10V           |  |
| Directional                                    | No                     |  |
| Tilting  | Yes                    |  |
| total angle (horizontal plane)                 | 360 °                  |  |
| total angle (vertical plane)                   | 25 °                   |  |
| Walk-over                                      | No                     |  |
| Drive-over                                     | No                     |  |
| Cable included                                 | Yes                    |  |
| Cable length                                   | 0.300 m                |  |
| Resin potting                                  | No                     |  |
| Type of light emission                         | Single emission        |  |
| Net weight                                     | 0.480 Kg               |  |
| Electrostatic discharge protection             | No                     |  |
| Surge protection                               | No                     |  |
| Optics technology                              | F.O.L.                 |  |
|  |                        |  |

#### 

(1)



| Finishing casing   |                                  |
|--------------------|----------------------------------|
| Finishing casing   |                                  |
| Material           | Aluminium 6026                   |
| Colour             | White                            |
| Processing         | Powder coating                   |
|                    |                                  |
| Finishing diffuser |                                  |
| Material           | UV Resistant Polycarbonate       |
| Colour             | transparent                      |
|                    |                                  |
| Finishing radiator |                                  |
| Material           | Die-cast Aluminium EN AB - 46100 |
| Processing         | Tumbling                         |

### Electronics



99740 Multi Power 198~264V AC / 180~275V DC (1 art.)



99739 1-10V Multi Power 198~264V AC / 180~275V DC (1 art.)



C-E100032 Push and Simply Dim - DALI-2 Controller (1 art.)

#### **Cables Electrification**

Cable connector Male Easy plug IP (locked condition) 66

## Warp\_RJ

### Downlights | 1 arrayLED 15 W DC 400 mA | CRI 90 | Base 81262M30

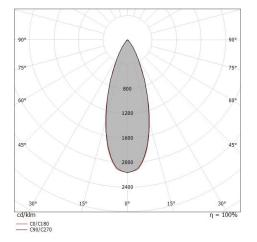
Single emission recessed downlights for indoor application. The super warm white LED light source with a medium flood light distribution is composed of 1 arrayled LEDs with CCT of 2700 K and a CRI 90; the source luminous flux is 2214 lm, with a 147.6 lm/W nominal luminous efficacy.

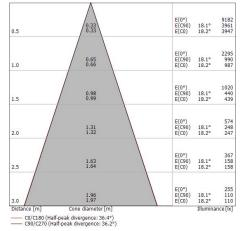
The device body is made of aluminium 6026 and features a white finish, processed by means of powder coating; the diffuser is made of uv resistant polycarbonate. The ingress protection degree is IP44; the total weight is of 0.480 kg. The power supply driver is not provided and is to be ordered separately.

The total absorbed power is 15 W. The power supply cable is included and features a 0.300 m length.

The device features protection class III and can be ceiling-mounted, with a 105 mm diameter hole (in plasterboard).

Compliant with the EN 60598-1 standard and its specific provisions.





Energy efficiency class

This product contains a light source of energy efficiency class E.

| Illuminotechnical Features             |                |
|--|----------------|
| Light Output Ratio (LOR)               | 47 %           |
| Source lumens                          | 2214 lm        |
| Delivered lumens                       | 1060 lm        |
| Consumption                            | 15 W           |
| Luminaire efficacy                     | 70 lm/W        |
| Colour temperature                     | 2700 K         |
| Standard Deviation of Colour Matching  | 2 Step MacAdam |
| Colour rendering index                 | 90 Ra          |
| Colour Rendering Index                 | 60 R9          |
| Black Body Locus                       | On             |
|  |                |
| Standard Operating Ambient Temperature | -20 / +50°C    |
| Ordinary temperature on the glass      | 40°C           |
|  |                |

### LED Life / Failure Ratio

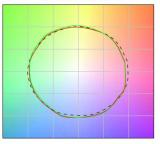
L70 B10 C0 252000h (at Tj 65 Ta 25 )

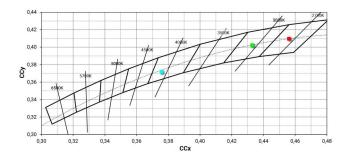
| UGR               |          |
|-------------------|----------|
| UGR axial         | 13.8     |
| UGR transversal   | 13.8     |
| X=4H   Y=8H       | S=0.25H  |
| Reflection factor | 70/50/20 |
|                   |          |

### OPTICAL

| C0/C180 optics              | 36°         |
|-----------------------------|-------------|
| Light distribution simmetry | Symmetrical |

COLOR VECTOR GRAPHIC





Linea Light Group reserves the right, without any advance notice, to change the characteristics of their products, as well as the availability of the same at any time. No product, relative technical data, illustrations and information are binding for Linea Light Group. Linea Light Group will not be held liable for any illustration, text and/or translation\ errors. All values indicated are measured values. There is a +/- 10% tolerance for the flow, CCT and power data.