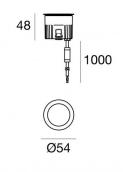
## Uplights | 1 x powerLED 1.5 W DC 24 V | CRI 80 81218N00





Technical data	
Туре	Walk Over
Installation position	Floor
Installation environment	Outdoor
Light Source	LED
Circuit structure	powerLED
Optics	Diffused
Light emission direction	upward
Nominal power	1.5 W DC
Source lumens	155 lm
Input voltage range	24 V
CCT / Tone	4000 K
Colour rendering index	80 Ra
C.C. / C.V.	CV
Safety class	3
IP	IP68
Installation limitations	Not for underwater use
IK	IK10
Glow wire test	850°
Direct mounting on normally flammable surfaces	Yes
CE	Yes
Driver included	No
C.V C.C. Converter	Converter 24V included
Dimmable article	No
Directional	No
Tilting	No
Walk-over	Yes
Drive-over	No
Cable included	Yes
Cable length	1 m
Resin potting	Yes
Type of light emission	Single emission
Net weight	0.2 Kg
Electrostatic discharge protection	No
Surge protection	No
Product technological characteristics	Acquastop - TVS





Finishing cas	-
Material	Die-cast Aluminium EN AB - 46100
Colour	black
Processing	Open pore anodizing + Powder Coating
Finishing dif	fuser
Material	Glass - Tempered
Colour	Opal white
Processing	Anti-slip painting
Finishing fla	nge
Material	AISI 316L steel
Colour	steel
Processing	Brushing
Electronics	
and the	89488 On/Off Driver 190~250V AC / 180~275V DC 15 W
ler 1	89179 On/Off Driver 198~264V AC 24 W
	89359 On/Off Driver 198~264V AC / 180~275V DC 48 W
	99331 On/Off Driver 198~264V AC / 176~275V DC 150 W
	99660 DALI - 1-10V Controller 24V DC 216 W
	C-E500023



Cable connector

C-E500023 DALI - 1-10V - Push and Simply Dim Controller 8~53V DC 576 W

### Cables Electrification with converter

No

Linea Light Group reserves the right, without any advance notice, to change the characteristics of their products, as well as the availability of the same at any time. No product, relative technical data, illustrations and information are binding for Linea Light Group. Linea Light Group will not be held liable for any illustration, text and/or translation\errors. All values indicated are measured values. There is a +/- 10% tolerance for the flow, CCT and power data.

# Orma AL

## Uplights | 1 x powerLED 1.5 W DC 24 V | CRI 80 | Base 81218N00

Single emission uplights for outdoor application. The natural white LED light source with a diffused light distribution is composed of 1 powerled LEDs with CCT of 4000 K and a CRI 80; the source luminous flux is 155 Im, with a 103.3 Im/W nominal luminous efficacy.

The device body is made of die-cast aluminium en ab - 46100 and features a black finish, processed by means of open pore anodizing + powder coating; the diffuser is made of glass - tempered with a anti-slip painting treatment. The ingress protection degree is IP68; the total weight is of 0.2 kg.

The total absorbed power is 1.5 W. The power supply cable is included and features a 1 m length.

The device features protection class III and can be floor-mounted with an outer casing, code 99855(for concrete or masonry).

Compliant with the EN 60598-1 standard and its specific provisions.

Energy efficiency class

This product contains a light source of energy efficiency class D.

Illuminotechnical Features	
Light Output Ratio (LOR)	12 %
Source lumens	155 lm
Delivered lumens	20 lm
Consumption	1,5 W
Luminaire efficacy	20 lm/W
Colour temperature	4000 K
Standard Deviation of Colour Matching	1.5 Step
Colour rendering index	80 Ra
Standard Operating Ambient Temperature	-20 / +50°C
Ordinary temperature on the glass	40°C

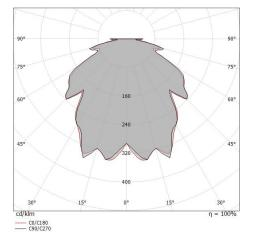
### LED Life / Failure Ratio

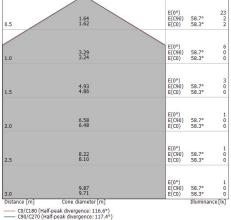
L70 B10 C0 361980h (at Tj 60 Ta 25 )

UGR	
UGR axial	23.4
UGR transversal	23.2
X=4H   Y=8H	S=0.25H
Reflection factor	70/50/20

#### OPTICAL

C0/C180 optics	117°
Light distribution simmetry	Symmetrical





Linea Light Group reserves the right, without any advance notice, to change the characteristics of their products, as well as the availability of the same at any time. No product, relative technical data, illustrations and information are binding for Linea Light Group. Linea Light Group will not be held liable for any illustration, text and/or translation\ errors. All values indicated are measured values. There is a +/- 10% tolerance for the flow, CCT and power data.

# Orma\_AL

	955 251 76 097	Outer casing installation position: floor, land; type of installation: masonry L=97mm, H=76mm, D=97mm. Material:ABS Plastic, colour:black.	<b>Code</b> 99650
	2 76 097 097	Outer casing installation position: floor, land; type of installation: masonry L=97mm, H=78mm, D=97mm. Material:AISI 316 steel, colour:steel.	<b>Code</b> 99560
	2 76 097 178	Finish   Installation position: floor, land; type of installation: masonry L=73mm, H=76mm, D=73mm.   Material:AISI 316 steel, colour:steel.	<b>Code</b> 99855
08		Tool - Suction cup for product extraction Material:plastic, colour:orange, processing:Coating.	<b>Code</b> 83235