

### Uplights | 1 arrayLED 12 W DC 350 mA | CRI 80 81195M60

















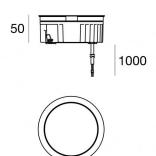








Technical data	
Туре	Walk Over
Installation position	Floor
Installation environment	Outdoor
Light Source	LED
Circuit structure	arrayLED
Optics	Wide Flood
Light emission direction	upward
Nominal power	12 W DC
Source lumens	2015 lm
Input voltage range	350mA
CCT / Tone	2700 K
Colour rendering index	80 Ra
C.C. / C.V.	CC
Safety class	3
IP	IP68
Installation limitations	Not for underwater use
IK	IK10
Glow wire test	850°
Direct mounting on normally flammable surfaces	Yes
CE	Yes
Driver included	No
Dimmable article	DALI - 1-10V
Directional	No
Tilting	No
Walk-over	Yes
Drive-over	No
Cable included	Yes
Cable length	1 m
Resin potting	Yes
Type of light emission	Single emission
Net weight	0.9 Kg
Electrostatic discharge protection	No



Finishing casing		
Material	Die-cast Aluminium EN AB - 46100	
Colour	black	
Processing	Open pore anodizing + Powder Coating	

Ø125

Finishing diffuser				
Material	Extra clear glass - Tempered			
Colour	transparent			
Processing	Silk-screening			

Finishing flange			
Material	AISI 316L steel		
Colour	steel		
Processing	Brushing		



Electronics

C-E200006 On/Off Driver 198~264V AC / 180~275V DC (1 art.)

No

Dark light

Acquastop

Surge protection

Optics technology

Product technological characteristics



## Uplights | 1 arrayLED 12 W DC 350 mA | CRI 80 | Base **81195M60**

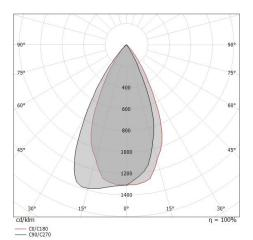
Single emission uplights for outdoor application. The super warm white LED light source with a wide flood light distribution is composed of 1 arrayled LEDs with CCT of 2700 K and a CRI 80; the source luminous flux is 2015 lm, with a 167.9 lm/W nominal luminous efficacy.

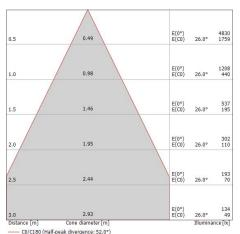
The device body is made of die-cast aluminium en ab - 46100 and features a black finish, processed by means of open pore anodizing + powder coating; the diffuser is made of extra clear glass - tempered with a silk-screening treatment. The ingress protection degree is IP68; the total weight is of 0.9 kg. The power supply driver is not provided and is to be ordered separately.

The total absorbed power is 12 W. The power supply cable is included and features a 1 m length.

The device features protection class III and can be floor-mounted with an outer casing, code 99857(for concrete or masonry).

Compliant with the EN 60598-1 standard and its specific provisions.





#### Energy efficiency class

This product contains a light source of energy efficiency class E.

Illuminotechnical Features	
Light Output Ratio (LOR)	53 %
Source lumens	2015 lm
Delivered lumens	1081 lm
Consumption	12 W
Luminaire efficacy	90 lm/W
Colour temperature	2700 K
Standard Deviation of Colour Matching	2 Step MacAdam
Colour rendering index	80 Ra
Standard Operating Ambient Temperature	-20 / +50°C
Ordinary temperature on the glass	40°C

#### LED Life / Failure Ratio

L70 B10 C0 252000h (at Tj 65 Ta 25)

OPTICAL	
C0/C180 optics	52°
Light distribution simmetry	Asymmetrical



# Orma\_A | Uplights | Accessories 81195M60

