## Loro\_R

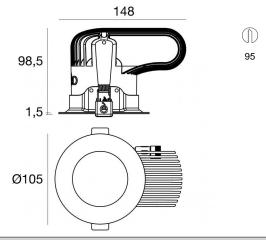
## Downlights | 1 arrayLED 25 W DC 700 mA | CRI 90 80673W15





Technical data	
Туре	Encasement with flange
Installation position	Ceiling
Installation environment	Indoor
Light Source	LED
Circuit structure	arrayLED
Optics	Spot
Light emission direction	downward
Nominal power	25 W DC
Source lumens	4134 lm
Input voltage range	700mA
CCT / Tone	3000 K
Colour rendering index	90 Ra
C.C. / C.V.	CC
Safety class	3
IP	IP44
Optical compartment IP	IP65
IK	IK08
Glow wire test	850°
Direct mounting on normally flammable surfaces	Yes
CE	Yes
Driver included	No
Dimmable article	DALI - 1-10V
Directional	No
Tilting	No
Walk-over	No
Drive-over	No
Cable included	Yes
Cable length	0.300 m
Resin potting	No
Type of light emission	Single emission
Net weight	0.68 Kg
Electrostatic discharge protection	No
Surge protection	No

## ERE CE 🕱 🕐 🖄 📖 c.c. 🖂 1608 1944 🛄 🕢



## Finishing casing

Material	Die-cast Aluminium EN AB - 46100
Colour	Black
Processing	Powder coating

### Finishing diffuser

Material	UV Resistant Polycarbonate
Colour	transparent

### Finishing radiator

Material	Die-cast Aluminium EN AB - 46100
Colour	Aluminium
Processing	Polishing

### Electronics



99112 On/Off Driver 198~264V AC (1 art.)

83066 1-10V

## 1-10V - Push and Simply Dim - DALI-2 Controller (1 art.)

### C-E100031

DALI - Push and Simply Dim Multi Power 198~264V AC / 180~275V DC (1 art.)

Cables Electrificatio	Female Easy plug
	Female Easy plug
IP (locked condition)	66
Cable connector	Male Easy plug

## Loro\_R

### Downlights | 1 arrayLED 25 W DC 700 mA | CRI 90 | Base 80673W15

Single emission recessed downlights for indoor application. The warm white LED light source with a spot light distribution is composed of 1 arrayled LEDs with CCT of 3000 K and a CRI 90; the source luminous flux is 4134 lm, with a 165.4 lm/W nominal luminous efficacy.

The device body is made of die-cast aluminium en ab - 46100 and features a black finish, processed by means of powder coating; the diffuser is made of uv resistant polycarbonate. The ingress protection degree is IP44; the total weight is of 0.68 kg. The power supply driver is not provided and is to be ordered separately.

The total absorbed power is 25 W. The power supply cable is included and features a 0.300 m length.

The device features protection class III and can be ceiling-mounted, with a 95 mm diameter hole (in plasterboard).

Compliant with the EN 60598-1 standard and its specific provisions.

Energy efficiency class

This product contains a light source of energy efficiency class E.

Illuminotechnical Features	
Light Output Ratio (LOR)	52 %
Source lumens	4134 lm
Delivered lumens	2189 lm
Consumption	18 W
Luminaire efficacy	121 lm/W
Colour temperature	3000 K
Standard Deviation of Colour Matching	2 Step MacAdam
Colour rendering index	90 Ra
Standard Operating Ambient Temperature	-20 / +50°C
Ordinary temperature on the glass	40°C

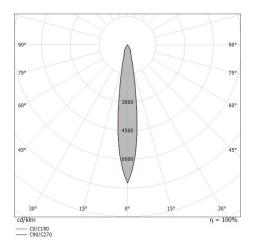
#### LED Life / Failure Ratio

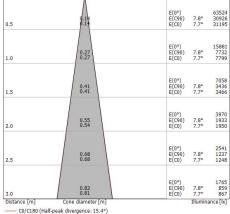
L70 B10 C0 252000h (at Tj 65 Ta 25 )

UGR	
UGR transversal	16.4
UGR axial	16.4
X=4H   Y=8H	S=0.25H
Reflection factor	70/50/20

#### OPTICAL

C0/C180 optics	15°
Light distribution simmetry	Symmetrical





C0/C180 (Half-peak divergence: 15.4°) C90/C270 (Half-peak divergence: 15.6°)

## Loro\_R

# Downlights | 1 arrayLED 25 W DC 700 mA | CRI 90 | Base 80673W15

Single emission recessed downlights for indoor application. The warm white LED light source with a spot light distribution is composed of 1 arrayled LEDs with CCT of 3000 K and a CRI 90; the source luminous flux is 4134 lm, with a 165.4 lm/W nominal luminous efficacy.

The device body is made of die-cast aluminium en ab - 46100 and features a black finish, processed by means of powder coating; the diffuser is made of uv resistant polycarbonate. The ingress protection degree is IP44; the total weight is of 0.68 kg. The power supply driver is not provided and is to be ordered separately.

The total absorbed power is 25 W. The power supply cable is included and features a 0.300 m length.

The device features protection class III and can be ceiling-mounted, with a 95 mm diameter hole (in plasterboard).

Compliant with the EN 60598-1 standard and its specific provisions.

Energy efficiency class

This product contains a light source of energy efficiency class E.

Illuminotechnical Features	
Light Output Ratio (LOR)	70 %
Source lumens	4134 lm
Delivered lumens	2931 lm
Consumption	25 W
Luminaire efficacy	117 lm/W
Colour temperature	3000 K
Standard Deviation of Colour Matching	2 Step MacAdam
Colour rendering index	90 Ra
Standard Operating Ambient Temperature	-20 / +50°C
Ordinary temperature on the glass	40°C

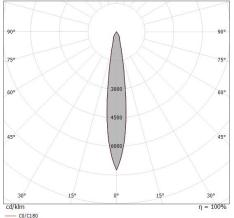
#### LED Life / Failure Ratio

L70 B10 C0 252000h (at Tj 65 Ta 25 )

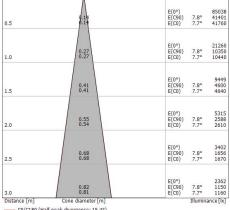
UGR	
UGR transversal	17.4
UGR axial	17.4
	S=0.25H
Reflection factor	70/50/20

OPTICAL	

C0/C180 optics	15°	
Light distribution simmetry	Symmetrical	



\_\_\_\_\_ C0/C180 \_\_\_\_\_ C90/C270



C0/C180 (Half-peak divergence: 15.4°) C90/C270 (Half-peak divergence: 15.6°)