

Downlights | 1 x powerLED 8 W DC 700 mA | CRI 90 80645W60





Technical data	
Туре	Semi-recessed
Installation position	Ceiling
Installation environment	Indoor
Light Source	LED
Circuit structure	powerLED
Optics	Wide Flood
Light emission direction	downward
Nominal power	8 W DC
Source lumens	738 lm
Input voltage range	700mA
CCT / Tone	3000 K
Colour rendering index	90 Ra
C.C. / C.V.	CC
Safety class	3
IP	IP44
Optical compartment IP	IP65
Glow wire test	850°
Direct mounting on normally flammable surfaces	Yes
CE	Yes
Driver included	No
Dimmable article	DALI - 1-10V
Directional	No
Tilting	Yes
total angle (horizontal plane)	360 °
total angle (vertical plane)	60 °
Walk-over	No
Drive-over	No
Cable included	Yes
Cable length	0.17 m
Resin potting	No
Type of light emission	Single emission
Net weight	0.280 Kg
Electrostatic discharge protection	No
Surge protection	No
Optics technology	F.O.L.
Product technological characteristics	TVS









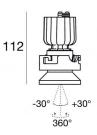














Finishing casing		
Material	Aluminium 6026	
Colour	Black	
Processing	Powder coating	

Finishing diffuser	
Material	UV Resistant Polycarbonate
Colour	transparent

Finishing radiato	r
Material	Die-cast Aluminium EN AB - 46100
Colour	Aluminium
Processing	Polishing

Electronics



99147 On/Off Driver 198~264V AC (2 - 3 art.)



99735

Multi Power 198~264V AC / 180~275V DC (1 art.)



99733

1-10V Multi Power 198~264V AC / 180~275V DC (1 art.)



C-E100012

Push and Simply Dim - DALI-2 Controller (1 art.)



Push and Simply Dim - DALI-2 Controller (2 - 3 art.)

Cables Electrification	
Cable connector	No

15.01.2025



Downlights | 1 x powerLED 8 W DC 700 mA | CRI 90 | Base 80645W60

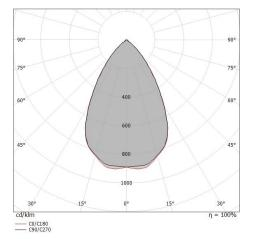
Single emission recessed downlights for indoor application. The warm white LED light source with a wide flood light distribution is composed of 1 powerled LEDs with CCT of 3000 K and a CRI 90; the source luminous flux is 738 lm, with a 92.3 lm/W nominal luminous efficacy.

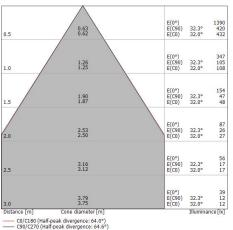
The device body is made of aluminium 6026 and features a black finish, processed by means of powder coating; the diffuser is made of uv resistant polycarbonate. The ingress protection degree is IP44; the total weight is of 0.280 kg. The power supply driver is not provided and is to be ordered separately.

The total absorbed power is 8 W. The power supply cable is included and features a 0.17 m length.

The device features protection class III and can be ceiling-mounted with an outer casing, code 98534(for concrete or masonry).

Compliant with the EN 60598-1 standard and its specific provisions.





Energy efficiency class

This product contains a light source of energy efficiency class F.

Illuminotechnical Features	
Light Output Ratio (LOR)	53 %
Source lumens	738 lm
Delivered lumens	392 lm
Consumption	8 W
Luminaire efficacy	49 lm/W
Colour temperature	3000 K
Standard Deviation of Colour Matching	3 Step MacAdam
Colour rendering index	90 Ra
Black Body Locus	On
Standard Operating Ambient Temperature	-20 / +50°C
Ordinary temperature on the glass	40°C


LED Life / Failure Ratio

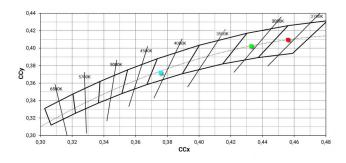
L70 B10 C0 247450h (at Tj 60 Ta 25)

UGR	
UGR axial	19
UGR transversal	19.1
X=4H Y=8H	S=0.25H
Reflection factor	70/50/20

OPTICAL	
C0/C180 optics	64°
Light distribution simmetry	Symmetrical

COLOR VECTOR GRAPHIC







Epitax_J | Downlights | Accessories **80645W60**





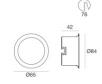
Outer casing - Frameless outer-casing

Finish White **Code** 98499

installation position: ceiling; type of installation: drywall L=73.5mm, H=42mm, D=73.5mm.

Material:ABS + glass fiber 15%, colour:white, processing:raw.





Outer casing - outer casing

Finish Black

Code 98534

installation position: ceiling; type of installation: drywall L=84mm, H=42mm, D=84mm. Material:Aluminium, colour:Black, processing:Coating.