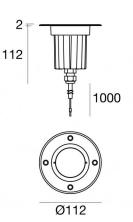
Suelo_RX Pro

Uplights | 1 x powerLED 9 W DC 24 V | CRI 80 80568N06





Technical data	
Туре	Drive Over
Installation position	Floor
Installation environment	Outdoor
Light Source	LED
Circuit structure	powerLED
Optics	Ultra Spot
Light emission direction	upward
Nominal power	9 W DC
Source lumens	1013 lm
Input voltage range	24 V
CCT / Tone	4000 K
Colour rendering index	80 Ra
C.C. / C.V.	CV
Safety class	3
IP	IP68
Installation limitations	Not for underwater use
IK	IK10
Glow wire test	850°
Direct mounting on normally flammable surfaces	Yes
CE	Yes
Driver included	No
C.V C.C. Converter	Converter 24V included
Dimmable article	No
Directional	No
Tilting	No
Walk-over	Yes
Drive-over	2500 Kg
Cable included	Yes
Cable length	1 m
Resin potting	Yes
Type of light emission	Single emission
Net weight	0.700 Kg
Electrostatic discharge protection	No
Surge protection	No
Optics technology	Honey comb - Set- back low glare optics
Product technological characteristics	Acquastop - TVS



Finishing casing	9
Material	Die-cast Aluminium EN AB - 46100
Colour	black
Processing	Open pore anodizing + Powder Coating
Finishing diffus	er
Material	Extra clear glass - Tempered
Colour	transparent
Finishing flange	•
Material	AISI 316L steel
Colour	steel
Processing	Brushing

Electronics



89179 On/Off Driver 198~264V AC 24 W (1 - 2 art.)



89359 On/Off Driver 198~264V AC / 180~275V DC 48 W (1 - 5 art.)



99331 On/Off Driver 198~264V AC / 176~275V DC 150 W (1 - 16 art.)



99660 DALI - 1-10V Controller 24V DC 216 W (1 art.)



C-E500023 DALI - 1-10V - Push and Simply Dim Controller 8~53V DC 576 W (1 art.)

Cables Electrification

Cable connector No

Suelo_RX Pro

Uplights | 1 x powerLED 9 W DC 24 V | CRI 80 | Base 80568N06

Single emission uplights for outdoor application. The natural white LED light source with a ultra spot light distribution is composed of 1 powerled LEDs with CCT of 4000 K and a CRI 80; the source luminous flux is 1013 lm, with a 112.6 lm/W nominal luminous efficacy.

The device body is made of die-cast aluminium en ab - 46100 and features a black finish, processed by means of open pore anodizing + powder coating; the diffuser is made of extra clear glass - tempered. The ingress protection degree is IP68; the total weight is of 0.700 kg.

The total absorbed power is 9 W. The power supply cable is included and features a 1 m length.

The device features protection class III and can be floor-mounted with an outer casing, code 98121(for concrete or masonry).

Compliant with the EN 60598-1 standard and its specific provisions.

Energy efficiency class

This product contains a light source of energy efficiency class E.

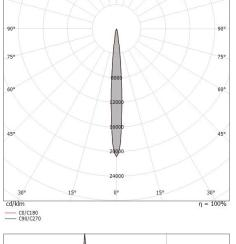
Illuminotechnical Features	
Light Output Ratio (LOR)	49 %
Source lumens	1013 lm
Delivered lumens	499 lm
Consumption	9 W
Luminaire efficacy	55 lm/W
Colour temperature	4000 K
Standard Deviation of Colour Matching	3 Step MacAdam
Colour rendering index	80 Ra
Standard Operating Ambient Temperature	-20 / +50°C
Ordinary temperature on the glass	40°C

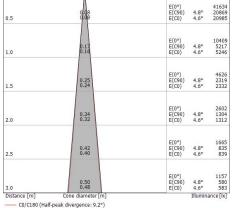
LED Life / Failure Ratio

L70 B10 C0 247450h (at Tj 60 Ta 25)

UGR	
UGR axial	10.4
UGR transversal	9.5
X=4H Y=8H	S=0.25H
Reflection factor	70/50/20

OPTICAL		
C0/C180 optics	9°	
Light distribution simmetry	Symmetrical	





C0/C180 (Half-peak divergence: 9.2°) C90/C270 (Half-peak divergence: 9.6°)

Linea Light Group reserves the right, without any advance notice, to change the characteristics of their products, as well as the availability of the same at any time. No product, relative technical data, illustrations and information are binding for Linea Light Group. Linea Light Group will not be held liable for any illustration, text and/or translation\ errors. All values indicated are measured values. There is a +/- 10% tolerance for the flow, CCT and power data.

Suelo_RX Pro

Suelo_RX Pro | Uplights | Accessories 80568N06

