

Downlights | 1 arrayLED 12.5 W DC 350 mA | CRI 90 80355N33



I-LOD	
	Encaseme flange
า	Ceiling
nment	Indoor

Technical data	
Туре	Encasement with flange
Installation position	Ceiling
Installation environment	Indoor
Light Source	LED
Circuit structure	arrayLED
Optics	Wide Flood + Aesthetic filter
Light emission direction	downward
Nominal power	12.5 W DC
Source lumens	1736 lm
Input voltage range	350mA
CCT / Tone	4000 K
Colour rendering index	90 Ra
C.C. / C.V.	CC
Safety class	3
IP	IP44
Optical compartment IP	IP65
IK	IK08
Glow wire test	850°
Direct mounting on normally flammable surfaces	Yes
CE	Yes
Driver included	No
Dimmable article	DALI - 1-10V
Directional	No
Tilting	Yes
total angle (horizontal plane)	350 °
total angle (vertical plane)	35 °
Walk-over	No
Drive-over	No
Cable included	Yes
Cable length	0.300 m
Resin potting	No
Type of light emission	Single emission
Net weight	0.350 Kg
Electrostatic discharge protection	No
Surge protection	No













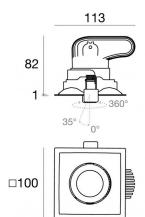








91



Finishing casing	
Material	Die-cast Aluminium EN AB - 46100
Colour	Black

Processing Powder coating

Finishing diffuser	
Material	UV Resistant Polycarbonate

Finishing radiator Material Die-cast Aluminium EN AB - 46100 Colour

Aluminium Processing Polishing

transparent

Electronics

Colour



99115

1-10V - N/O button Multi Power 198~264V AC / 180~275V DC (1 art.)



99375

On/Off Driver 198~264V AC (1 art.)



83322

Push and Simply Dim - DALI-2 Controller (1 art.)

Cables Electrification		
Cable connector	nnector MALE JST SMR-02V-B	
Cable connector	FEMALE JST SMR-02V-BC	



Downlights | 1 arrayLED 12.5 W DC 350 mA | CRI 90 | Base **80355N33**

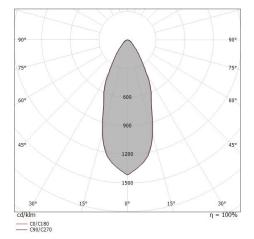
Single emission recessed downlights for indoor application. The natural white LED light source with a wide flood + aesthetic filter light distribution is composed of 1 arrayled LEDs with CCT of 4000 K and a CRI 90; the source luminous flux is 1736 lm, with a 138.9 lm/W nominal luminous efficacy.

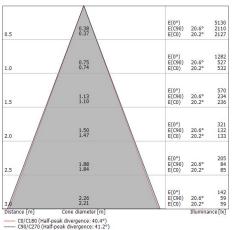
The device body is made of die-cast aluminium en ab - 46100 and features a black finish, processed by means of powder coating; the diffuser is made of uv resistant polycarbonate. The ingress protection degree is IP44; the total weight is of 0.350 kg. The power supply driver is not provided and is to be ordered separately.

The total absorbed power is 12.5 W. The power supply cable is included and features a 0.300 m length.

The device features protection class III and can be ceiling-mounted, with a 91 x 91 mm hole (in plasterboard).

Compliant with the EN 60598-1 standard and its specific provisions.





Energy efficiency class

This product contains a light source of energy efficiency class E.

Illuminotechnical Features	
Light Output Ratio (LOR)	52 %
Source lumens	1736 lm
Delivered lumens	906 lm
Consumption	13 W
Luminaire efficacy	69 lm/W
Colour temperature	4000 K
Standard Deviation of Colour Matching	2 Step MacAdam
Colour rendering index	90 Ra
Standard Operating Ambient Temperature	-20 / +50°C
Ordinary temperature on the glass	40°C

LED Life / Failure Ratio

L70 B10 C0 296960h (at Tj 65 Ta 25)

UGR	
UGR axial	19.7
UGR transversal	19.6
X=4H Y=8H	S=0.25H
Reflection factor	70/50/20

OPTICAL	
C0/C180 optics	40°
Light distribution simmetry	Symmetrical