# MyWhite\_Q



Ceiling Downlights | 220-240 V 1 topLED 8 W DC - 10 W AC | CRI 85 7807N

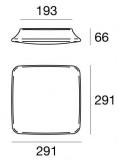






Technical data	
Construction year	2017
Туре	Surface
Installation position	Wall lights - Ceiling
Installation environment	Indoor - Outdoor
Light Source	LED
Circuit structure	topLED
Optics	Diffused
Light emission direction	frontal
Nominal power	8 W DC
Total Power	10 W
Source lumens	1226 lm
Nominal input voltage	220 - 240 V AC
Input voltage range	220 - 240 V AC
Frequency	50 - 60 Hz
CCT / Tone	4000 K
Colour rendering index	85 Ra
C.C. / C.V.	AC
Safety class	2
IP	IP65
IK	IK10
Glow wire test	650°
Direct mounting on normally flammable surfaces	Yes
CE	Yes
Driver included	Driver
Dimmable article	No
Directional	No
Tilting	No
Walk-over	No
Drive-over	No
Cable included	No
Resin potting	No
Type of light emission	Double emission
Net weight	0.875 Kg
Electrostatic discharge protection	No





Material	PE	
Colour	neutral	
Finishing mou	ınting frame	
Material	PC	
Colour	white	

Finishing diffuser

The driver contained in the device complies with IEC 61347-2-13 annex J, and can therefore be powered by centralized power systems.

No

Surge protection

### MyWhite\_Q



## Ceiling Downlights | 220-240 V | 1 topLED 8 W DC - 10 W AC | CRI 85 | Base ${\bf 7807N}$

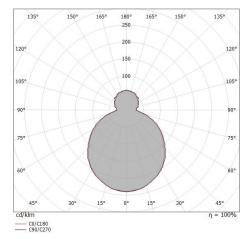
Double emission ceiling downlights for indoor or outdoor application. The warm white LED light source with a diffused light distribution is composed of 42 topled LEDs with CCT of 4000 K and a CRI 85; the source luminous flux is 1226 lm, with a 153.3 lm/W nominal luminous efficacy.

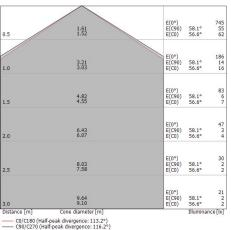
The diffuser is made of pe; the mounting frame is made of PC, with a white finish. The ingress protection degree is IP65; the total weight is of 0.875 kg.

The total absorbed power is 10 W.

The device features protection class II and can be wall lights or ceilingmounted.

Compliant with the EN 60598-1 standard and its specific provisions.





#### Energy efficiency class

This product contains a light source of energy efficiency class F.

Illuminotechnical Features	
Light Output Ratio (LOR)	63 %
Source lumens	1226 lm
Delivered lumens	776 lm
Consumption	10 W
Luminaire efficacy	77 lm/W
Colour temperature	4000 K
Standard Deviation of Colour Matching	3 Step MacAdam
Colour rendering index	85 Ra
Junction temperature (lighting fixture)	80
Standard Operating Ambient Temperature	-20 / +50°C

#### LED Life / Failure Ratio

L80 B20 C0 80000h

UGR	
UGR axial	15
UGR transversal	14.8
X=4H   Y=8H	S=0.25H
Reflection factor	70/50/20

OPTICAL		
C0/C180 optics	113°	
Light distribution simmetry	Symmetrical	