

Uplights | 1 arrayLED 8 W DC 220 mA | CRI 80 77306W60

















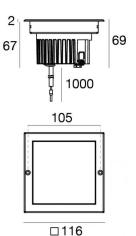








Technical data	
Туре	Walk Over
Installation position	Floor
Installation environment	Outdoor
Light Source	LED
Circuit structure	arrayLED
Optics	Medium Wide Flood
Light emission direction	upward
Nominal power	8 W DC
Source lumens	1126 lm
Input voltage range	220mA
CCT / Tone	3000 K
Colour rendering index	80 Ra
C.C. / C.V.	CC
Safety class	3
IP	IP67
IK	IK10
Glow wire test	850°
Direct mounting on normally flammable surfaces	Yes
CE	Yes
Driver included	No
Dimmable article	DALI - 1-10V
Directional	No
Tilting	No
Walk-over	Yes
Drive-over	2000 Kg
Cable included	Yes
Cable length	1 m



Finishing casing		
Material Die-cast Aluminium EN AB - 46100		
Colour	black	
Processing	Open pore anodizing + Powder Coating	

Finishing diffuser			
Material	Extra clear glass - Tempered		
Colour	transparent		
Processina	Silk-screening		

Finishing flange		
Material	AISI 316 steel	
Colour	steel	
Processing	Brushing	

Electronics



99342 On/Off Driver 198~264V AC (1 art.)

Cables Electrificati	ion	
Cable connector	No	

Yes

0.9 Kg

No

Single emission

Honey comb

Acquastop - TVS

Resin potting

Net weight

Surge protection Optics technology

Type of light emission

Electrostatic discharge protection

Product technological characteristics



Uplights | 1 arrayLED 8 W DC 220 mA | CRI 80 | Base 77306W60

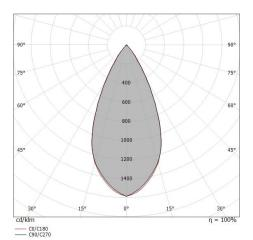
Single emission uplights for outdoor application. The warm white LED light source with a medium wide flood light distribution is composed of 1 arrayled LEDs with CCT of 3000 K and a CRI 80; the source luminous flux is 1126 lm, with a 140.8 lm/W nominal luminous efficacy.

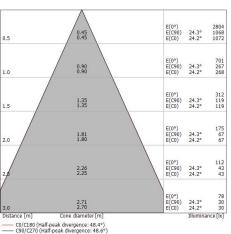
The device body is made of die-cast aluminium en ab - 46100 and features a black finish, processed by means of open pore anodizing + powder coating; the diffuser is made of extra clear glass - tempered with a silk-screening treatment. The ingress protection degree is IP67; the total weight is of 0.9 kg. The power supply driver is not provided and is to be ordered separately.

The total absorbed power is 8 W. The power supply cable is included and features a 1 m length.

The device features protection class III and can be floor-mounted with an outer casing, code 83410(for concrete or masonry).

Compliant with the EN 60598-1 standard and its specific provisions.





Energy efficiency class

This product contains a light source of energy efficiency class E.

Illuminotechnical Features	
Light Output Ratio (LOR)	39 %
Source lumens	1126 lm
Delivered lumens	442 lm
Consumption	8 W
Luminaire efficacy	55 lm/W
Colour temperature	3000 K
Standard Deviation of Colour Matching	2 Step MacAdam
Colour rendering index	80 Ra
Black Body Locus	On
Standard Operating Ambient Temperature	-20 / +50°C
Ordinary temperature on the glass	50°C


LED Life / Failure Ratio

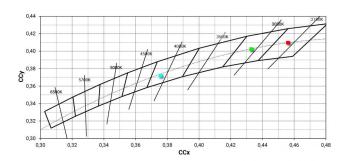
L70 B10 C0 252000h (at Tj 65 Ta 25)

UGR	
UGR axial	12
UGR transversal	12.4
X=4H Y=8H	S=0.25H
Reflection factor	70/50/20

OPTICAL	
C0/C180 optics	48°
Light distribution simmetry	Symmetrical

COLOR VECTOR GRAPHIC





Orma_Q



Orma_Q | Uplights | Accessories 77306W60



Outer casing

installation position: floor, land; type of installation: masonry L=114mm, H=93mm, D=114mm.

Material:ABS Plastic, colour:black.

Code

83410