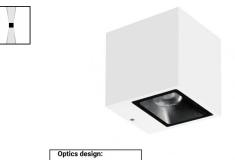
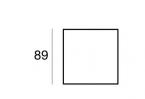
## Cubit Pro

## Wall Lights | 198-264 V 2 arrayLED 13.4 W DC - 15.5 W AC | CRI 80 76614N15



Down Cell: Up: 15/30/60

15/30/60 15/30/60	
Technical data	
Туре	Surface
Installation position	Wall lights
Installation environment	Outdoor
Light Source	LED
Circuit structure	arrayLED
Optics	Double Spot
Light emission direction	downward and upward
Nominal power	13.4 W DC
Total Power	15.5 W
Source lumens	1870 lm
Nominal input voltage	220 - 240 V AC
Input voltage range	198 - 264 V AC
Frequency	50 - 60 Hz
CCT / Tone	4000 K
Colour rendering index	80 Ra
C.C. / C.V.	AC
Safety class	1
IP	IP65
IK	IK08
Glow wire test	850°
Direct mounting on normally flammable surfaces	Yes
CE	Yes
Driver included	Driver
Dimmable article	No
Directional	No
Tilting	No
Walk-over	No
Drive-over	No
Cable included	No
Resin potting	No
Type of light emission	Double emission
Net weight	0.83 Kg
Electrostatic discharge protection	Yes
Surge protection	Yes



Effect c 🕱 🗘 🗄 🖂 1168 1965 🖡 🏹

89

Material	Die-cast Aluminium EN AB - 46100
Colour	White
Processing	Open pore anodizing + Powder Coating

i interning annae	
Material	Extra clear glass - Tempered
Colour	transparent
Processing	Silk-screening

it Pro

## Wall Lights | 198-264 V | 2 arrayLED 13.4 W DC - 15.5 W AC | CRI 80 | Base 76614N15

Double emission wall lights for outdoor application. The natural white LED light source with a double spot light distribution is composed of 2 arrayled LEDs with CCT of 4000 K and a CRI 80; the source luminous flux is 1870 lm, with a 139.6 lm/W nominal luminous efficacy.

The device body is made of die-cast aluminium en ab - 46100 and features a white finish, processed by means of open pore anodizing + powder coating; the diffuser is made of extra clear glass - tempered with a silk-screening treatment. The ingress protection degree is IP65; the total weight is of 0.83 kg.

The total absorbed power is 15.5 W.

The device features protection class I and can be wall lights-mounted.

Compliant with the EN 60598-1 standard and its specific provisions.

Energy efficiency class

This product contains 2 light sources of energy efficiency class E.

Illuminotechnical Features	
Light Output Ratio (LOR)	65 %
Source lumens	1870 lm
Delivered lumens	1218 lm
Consumption	15.5 W
Luminaire efficacy	78 lm/W
Colour temperature	4000 K
Standard Deviation of Colour Matching	3 Step MacAdam
Colour rendering index	80 Ra
Standard Operating Ambient Temperature	-20 / +50°C
Ordinary temperature on the glass	40°C

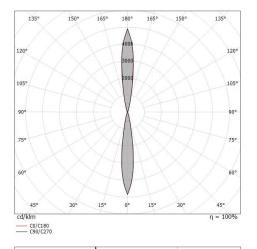
## LED Life / Failure Ratio

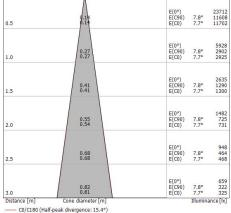
L70 B10 C0 134020h (at Tj 65 Ta 25 )

UGR	
UGR axial	10.8
UGR transversal	12
	S=0.25H
Reflection factor	70/50/20

OPTICAL	
••••••	

OFTICAL		
C0/C180 optics	15°	
Light distribution simmetry	Symmetrical	





C0/C180 (Half-peak divergence: 15.4°) C90/C270 (Half-peak divergence: 15.6°)