Baton_P

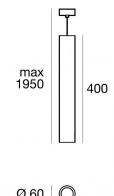
Pendant Luminaires | 100-240 V 1 arrayLED 6.3 W DC - 8.2 W AC | CRI 90 **76103M10**





T	o (
Туре	Surface
Installation position	Ceiling
Installation environment	Indoor
Light Source	LED
Circuit structure	arrayLED
Optics	Spot
Light emission direction	downward
Nominal power	6.3 W DC
Total Power	8.2 W
Source lumens	715 lm
Nominal input voltage	220 - 240 V AC
Input voltage range	100 - 240 V AC
Frequency	50 - 60 Hz
CCT / Tone	2700 K
Colour rendering index	90 Ra
C.C. / C.V.	AC
Safety class	2
IP	IP40
К	IK05
Glow wire test	850°
Direct mounting on normally flammable surfaces	Yes
CE	Yes
Driver included	Driver
Dimmable article	No
Directional	No
Tilting	No
Walk-over	No
Drive-over	No
Cable included	Yes
Cable length	1,8 m
Resin potting	No
Type of light emission	Single emissior
Net weight	1.2 Kg
Electrostatic discharge protection	Yes
Surge protection	0,5 KV
Optics technology	Set-back low glare optics





_			

	Ø 60 🔘		
Finishing casing			
Material	Iron - Aluminium 6060		
Colour	Black - 5G 9005 Black		
Processing	Powder coating - Powder coating		
Finishing diffuser			
Material	Extra clear glass		
Colour	transparent		
Finishing base			
Material	Iron		
Colour	Black		
Processing	Powder coating		
Cables Electrificat	tion+suspension		
Cable connector	No		
Max cable length	1950 mm		

Single emission pendant luminaires for indoor application. The super warm white LED light source with a spot light distribution is composed of 1 arrayled LEDs with CCT of 2700 K and a CRI 90; the source luminous flux is 715 lm, with a 113.5 lm/W nominal luminous efficacy.

The device body is made of iron and features a black finish, processed by means of powder coating The device body is made of aluminium 6060 and features a 5g 9005 black finish, processed by means of powder coating; the diffuser is made of extra clear glass. The ingress protection degree is IP40; the total weight is of 1.2 kg.

The total absorbed power is 8.2 W. The power supply cable is included and features a 1,8 m length.

The device features protection class II and can be ceiling-mounted.

Compliant with the EN 60598-1 standard and its specific provisions.

Energy efficiency class

This product contains a light source of energy efficiency class F.

Illuminotechnical Features	
Light Output Ratio (LOR)	58 %
Source lumens	715 lm
Delivered lumens	419 lm
Consumption	8.2 W
Luminaire efficacy	51 lm/W
Colour temperature	2700 K
Standard Deviation of Colour Matching	3 Step MacAdam
Colour rendering index	90 Ra
Standard Operating Ambient Temperature	-20 / +50°C
Ordinary temperature on the glass	35°C

LED Life / Failure Ratio

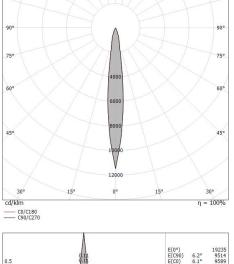
L70 B10 C0 134020h (at Tj 65 Ta 25)

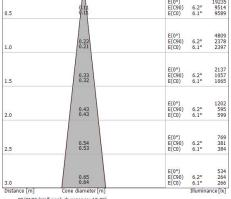
9.6
9.8
S=0.25H
70/50/20

ICAL		

ОРТ

C0/C180 optics	12°
Light distribution simmetry	Symmetrical





C0/C180 (Half-peak divergence: 12.2°) C90/C270 (Half-peak divergence: 12.4°)

2/2